Forterra is a leading manufacturer of a diverse range of clay and concrete building products used extensively within the construction sector, and employs over 1,800 people across 18 manufacturing facilities in the UK.

It is the second largest brick and aircrete block manufacturer in the country and the only producer of the iconic London Brick. Other trusted brands from Forterra include Thermalite, Conbloc, Ecostock, Butterley, Cradley, Red Bank, Bison Precast, Jetfloor and Formpave.

forterra.co.uk



LONDON

ECOSTOCK BRICK

BUTTERLEY

CRADLEY

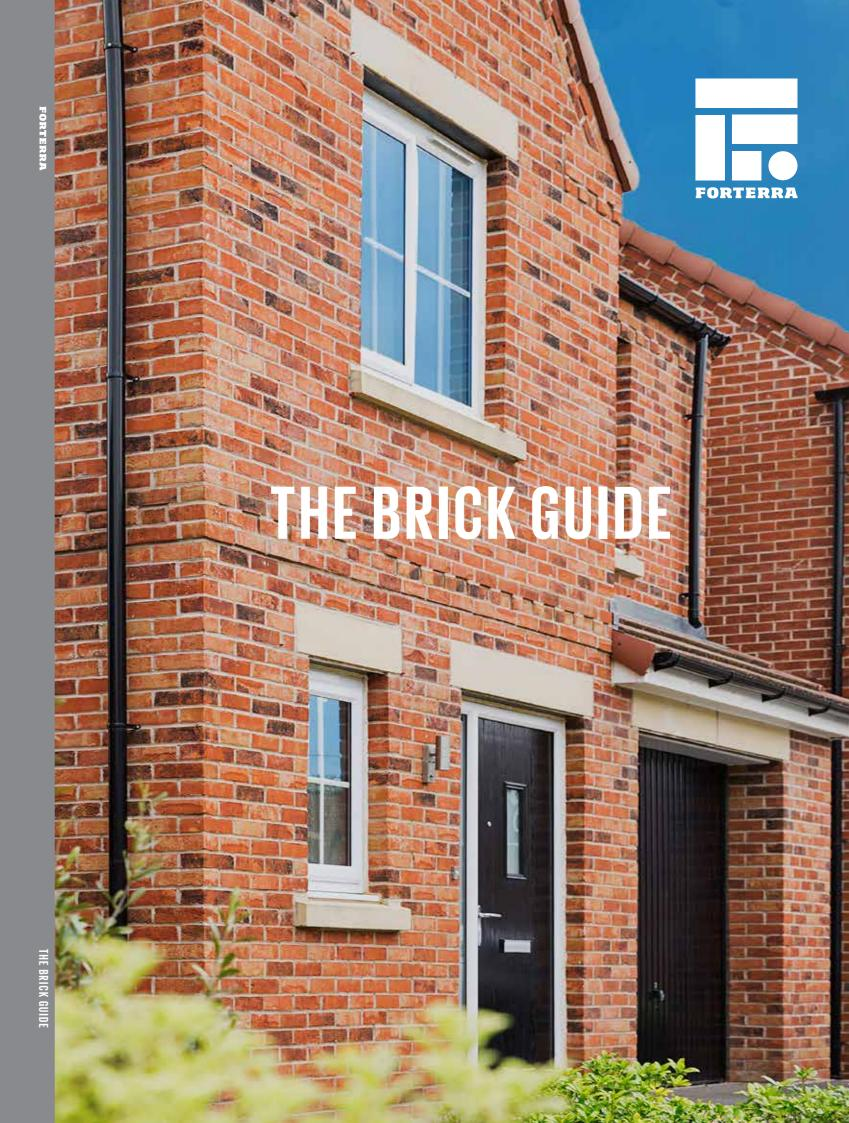
SPECIAL BRICK




forterra.co.uk

Forterra Building Products Ltd 5 Grange Park Court Roman Way Northampton NN4 5EA

01604 707600







### | KEEPING | Britain | Building

Forterra is a leading manufacturer of clay and concrete building products. Some of its brands have been around since the 19th century, providing a constant and reliable source of high quality materials for the UK's construction industry.

Today, Forterra continues to be a prominent investor and innovator in the development of building materials and employs almost 1,800 people across 18 manufacturing sites. Alongside craftsmen employing centuries-old techniques to create bespoke products for restoration or one-off projects, the company also operates state-of-the-art manufacturing facilities with an annual production capacity of over half a billion bricks.

At its nine brick manufacturing facilities, some of the industry's best-known clay brick brands are produced. These include the Butterley range of wire-cut extruded bricks, the Ecostock range of pressed, thrown and waterstruck bricks, Cradley special shaped and bespoke bricks, and the original London Brick of which Forterra is the only producer in the country. London Brick has been in continuous production since 1877, its distinctive 'frog' formation making it easy to handle and the clay brick of choice for training future generations of bricklayers.

Forterra is making significant investment in a project that will see its Desford plant become the largest and most efficient clay brick factory in Europe, deploying advanced levels of automation to deliver market leading efficiency and sustainability. On completion, the new factory will be capable of producing 180 million bricks per annum.

#### INTRODUCING OUR BRANDS

#### LONDON

In continuous production since 1877, the iconic London Brick has been used in the building of almost a quarter of England's housing stock. It's an astonishing legacy for a product that is still made in the same way as it was over 140 years ago.

Today, London Brick is produced primarily for the residential renovation, maintenance and improvement (RMI) market. The 23 styles and colours in its range are designed to match the five million homes built using London Bricks as owners look to improve and extend their homes.





Ecostock bricks are manufactured at our Measham factory using the latest technology in sustainability and production efficiency, producing bricks with low embodied energy as well as advanced colour consistency, dimensional accuracy and quality.

Alongside its sustainability credentials, Ecostock's appeal as a housebuilding brick is enhanced by its rustic finish, simulating the look of a handmade brick.



#### **BUTTERLEY**

Synonymous with brick making in the UK for 150 years, the current range of Butterley wirecut extruded bricks are available in a choice of colours and textures, offering everything you need from classic to contemporary.

On average, we manufacture 200 million Butterley bricks a year enough to build 25,000 new homes. With a £95-million investment in the expansion of our Desford factory, annual production capacity will increase to nearly 300 million by 2022, supporting residential construction needs and Keeping Britain Building.



#### CRADLEY

The team at Cradley Special Brick are expert in matching existing brickwork on a period building or taking a client's brief to create to something unique and tailor-made for a piece of contemporary architecture.

Their skill and know-how in manufacturing British Standard, non-standard and tailor-made bricks has made Cradley Special Brick a long-time favourite of architects, restoration specialists and house builders. They provide the detail that can transform the ordinary into the extraordinary and, occasionally, the award winning. And they can help you to turn your vision into reality, too.

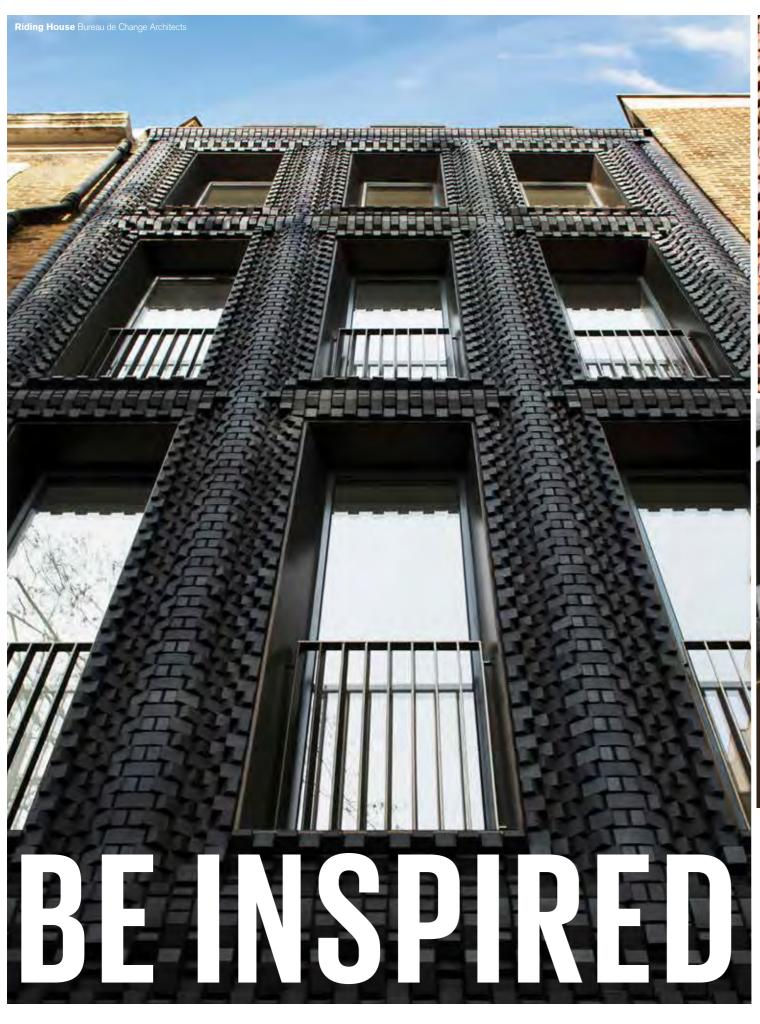


#### **CONTENTS**

Be Inspired	0
Red Bricks	0
Smooth	0
Light Textured	0
Heavy Textured	2
Stock Pressed	2
Stock Thrown	2
Tumbled	3
Waterstruck	3
Buff Bricks	3
Light Textured	3
Heavy Textured	4
Stock Thrown	4
Yellow Bricks	4
Light Textured	4
Heavy Textured	4
Stock Thrown	4
Brown Bricks	4
Smooth Textured	4
Light Textured	5
Heavy Textured	5
Tumbled	5
Blues, Black and Grey Bricks	5
Smooth Blue	5
Heavy Textured Blue	5
Smooth Black	5
Heavy Textured Black	5
Light Textured Grey	5
Heavy Textured Grey	5
Tumbled Grey	5
Cradley Special Brick	6
British Standard - Special Shaped Bricks	6
Brick Guidance and Technical	6
Professional tips for better brickwork	6
Frost protection	6
Brick design considerations	6
The Complete Forterra Product Range	7
Forterra: The Sustainable Choice	7
Brick Index and Technical Information	7
Forterra's Bespoke Blend Service	7

All dimensions are in mm, drawings not to scale and all sizes nominal. The colours in this brochure are as true as can be obtained by the normal printing process. Forterra is committed to a programme of continuous product development and reserves the right to alter specifications without prior notification.

2 Forterra Brick Guide Forterra Brick Guide

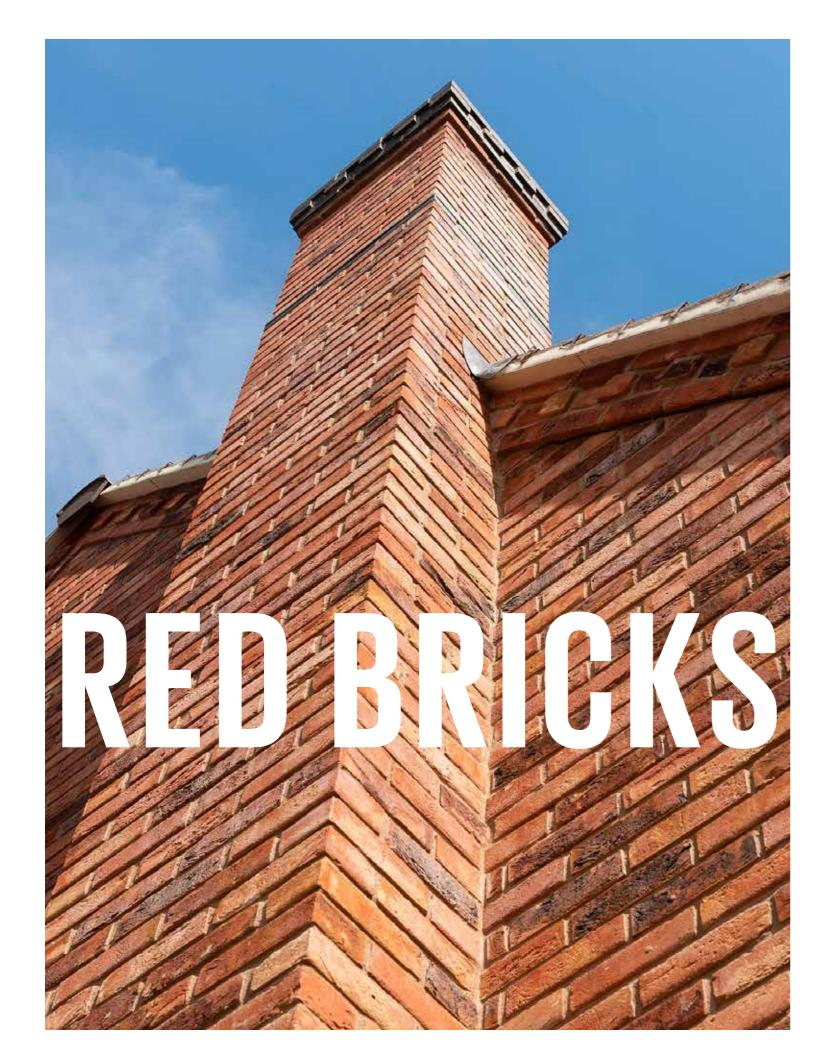




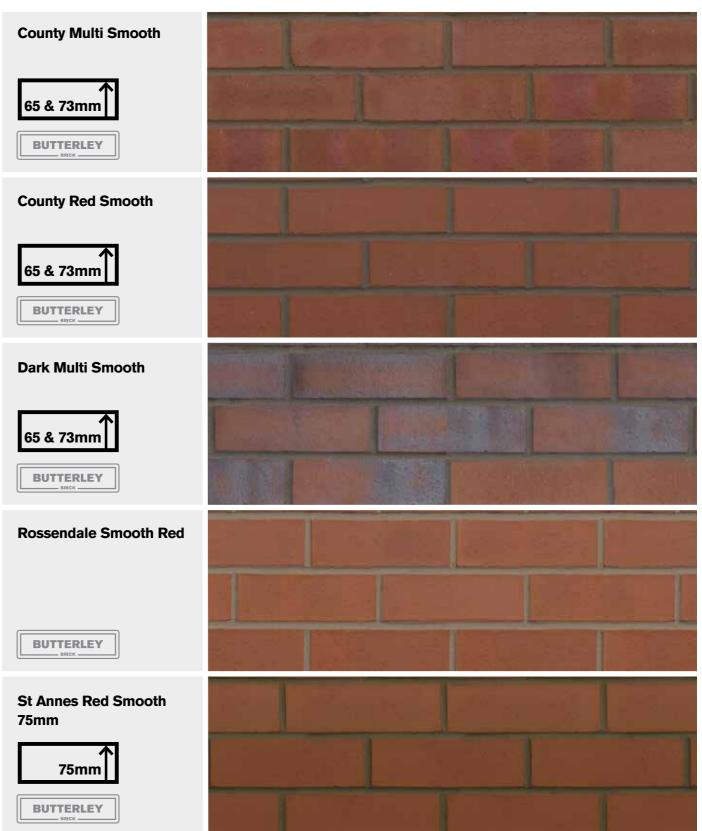
### CLAY BRICK SUSTAINABLE, DURABLE, BEAUTIFUL

Forterra has worked with architects, engineers and house builders to maximise the potential of clay brick, creating buildings that combine outstanding aesthetics with benefits that only brick can provide: durability, little to no maintenance, and recyclable at the end of its use. It also contributes to thermal mass, resulting in buildings which need less energy for heating.

The wide variety of textures, colours, sizes and shapes of clay brick available from Forterra provide endless possibilities for aesthetic design, from traditional to contemporary.



#### **SMOOTH TEXTURED RED BRICKS**



ORDER YOUR BRICK SAMPLES 0330 123 1017

#### **Abbey Blend**

BUTTERLEY

#### **Abbey Red Multi**

BUTTERLEY

#### **Arden Special Reserve**

BUTTERLEY

#### **Caton Russet Mixture**

BUTTERLEY

#### **Cheshire Red Multi**

BUTTERLEY



#### forterra.co.uk

#### LIGHT TEXTURED RED BRICKS

### CASE STUDY PIMHOLE

A new, high-quality housing development on Wilson Street has transformed the Pimhole area of Bury.

The development of 104 homes, a major part of the regeneration plans for the area, was designed by architects Stride Treglown and is being built by Prospect GB.

The layout of the scheme reflects and respects the existing street pattern while creating a contemporary and vibrant image which celebrates change.

It features a range of modern and traditional architectural styles, giving each property its own distinct personality, but the whole development has a cohesive look through the clever use of a limited palette of robust building materials.

Bricks were specified for their low maintenance requirement and naturally high thermal mass that helps to provide a highly insulated, airtight envelope, resulting in low running costs.

### THE BRICK CHOSEN WAS FORTERRA'S CHESHIRE RED MULTI, WHICH FEATURES A RANGE OF SOFT, WARM HUES THAT RANGE FROM PINK THROUGH TO ORANGE AND DEEP RED.

It is a light textured brick with a modern finish that works perfectly with the timber cladding and off-white rendered sections of the houses and is a natural fit with the dark window frames and roof tiles.

"As the main facing material, brick was crucial for this project and it took a long time to select the right one," said architect Sebastian Gugalka.

"The colour had to blend with the existing brick terraces in the area and Forterra's Cheshire Red Multi stitches in nicely with the surrounding context, offering a modern twist to the development when combined with the large block form of the properties. It was the perfect choice in terms of aesthetics and cost."

The range of two, three, four and five bedroom homes offers a number of styles, including some versatile three-storey formats, within easy reach of Bury town centre. The scheme is designed to be used as a blueprint for other areas in the future.


**Architects:** Stride Treglown **Contractors**: Prospect GB

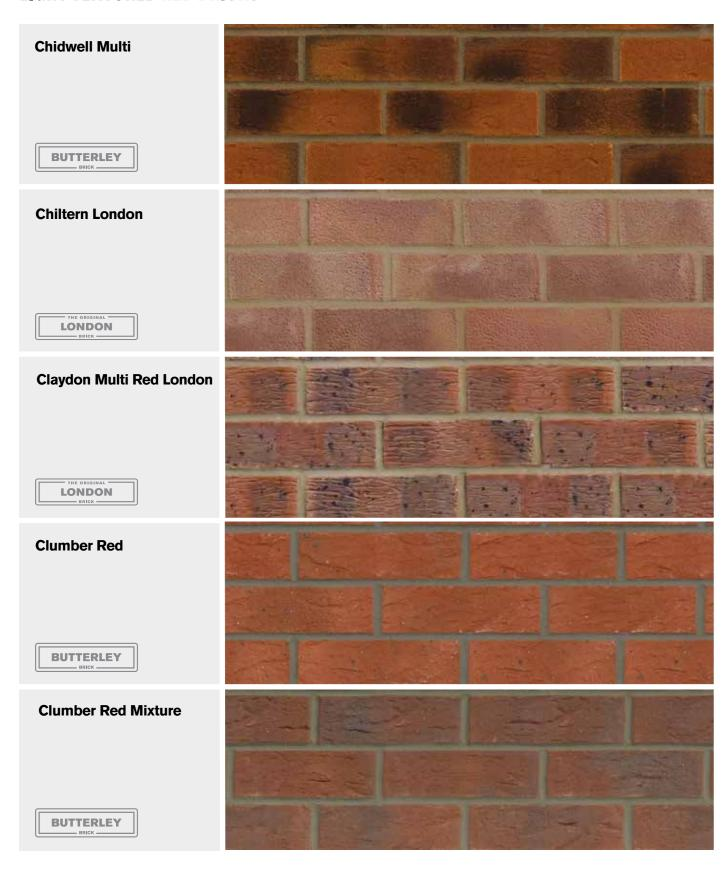








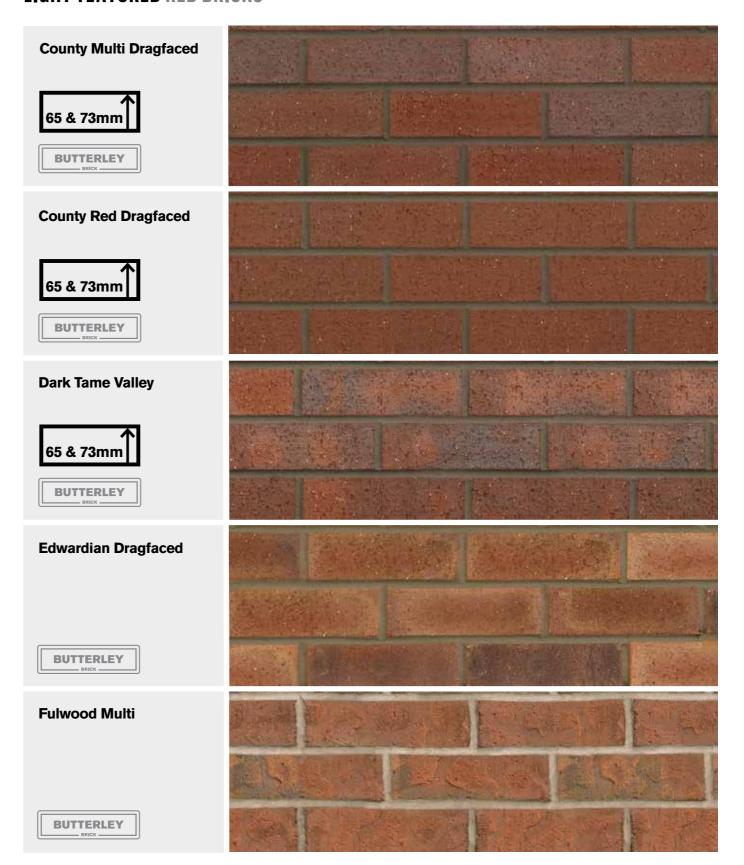





ORDER YOUR BRICK SAMPLES 0330 123 1017

#### forterra.co.uk

#### **LIGHT TEXTURED RED BRICKS**



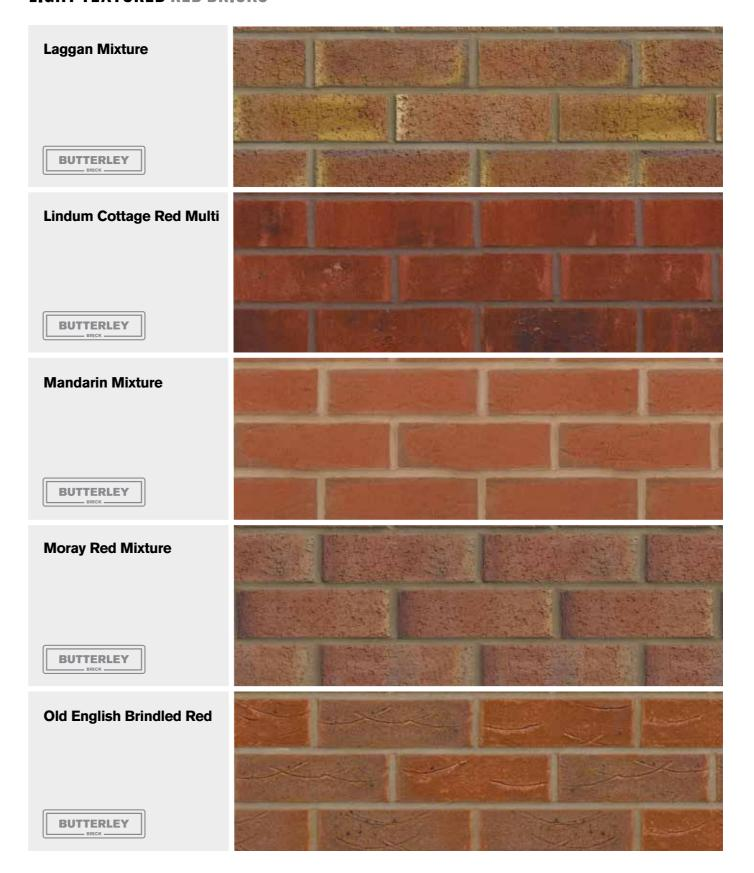





### ORDER YOUR BRICK SAMPLES 0330 123 1017

#### forterra.co.uk

#### **LIGHT TEXTURED RED BRICKS**




ORDER YOUR BRICK SAMPLES 0330 123 1017

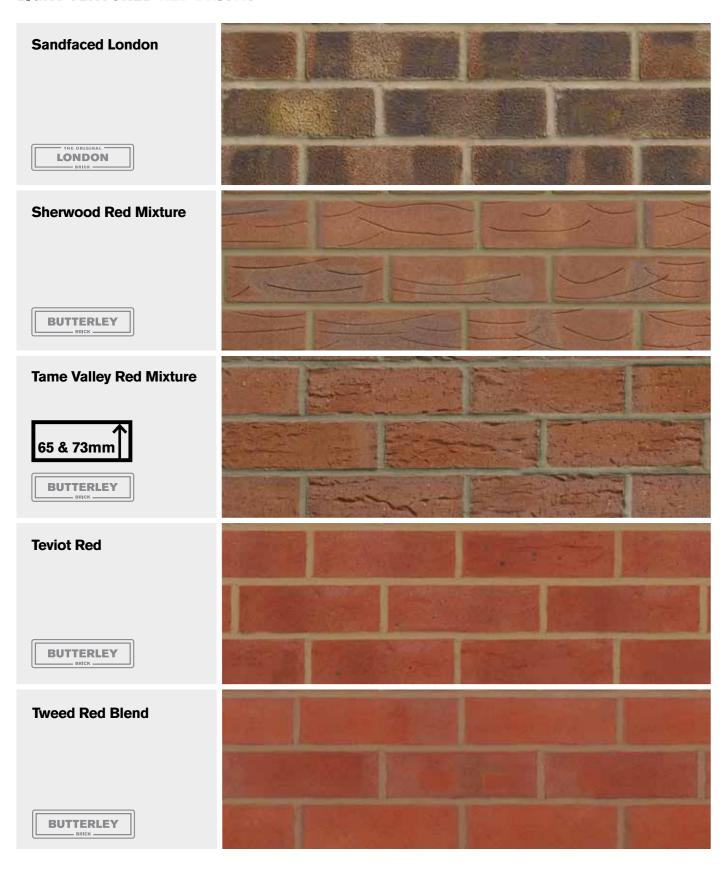


#### forterra.co.uk

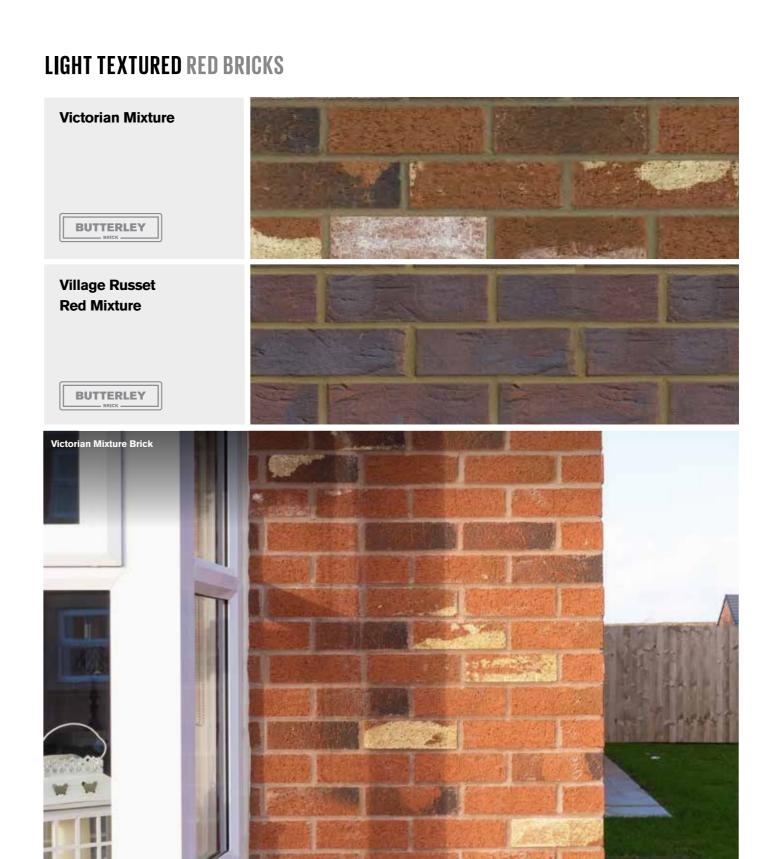
#### **LIGHT TEXTURED RED BRICKS**



ORDER YOUR BRICK SAMPLES 0330 123 1017



ORDER YOUR BRICK SAMPLES 0330 123 1017



#### Village Sunglow

BUTTERLEY

**Wentworth Mixture** 

BUTTERLEY

**Windsor London** 

LONDON

**Worcester Red Multi** 

BUTTERLEY

Yorkshire Red Blend

BUTTERLEY



#### forterra.co.uk

#### LIGHT TEXTURED RED BRICKS







### CASE STUDY ALEXANDRA PARK

Alexandra Park is a new development of 15 individually designed four- and five-bedroomed homes set in over four acres of mature woodland in Nottingham.

Each home in this secluded development was built over three storeys and designed and styled with the latest contemporary finishes, both inside and out. With a gated entrance, the private development is set down into its own valley, but still has breath-taking views of the city.

### FORTERRA'S MANDARIN MIXTURE AND YORKSHIRE RED BLEND BUTTERLEY BRICKS WERE CHOSEN TO MEET THE DEVELOPMENT'S HIGH SPECIFICATION REQUIREMENTS.

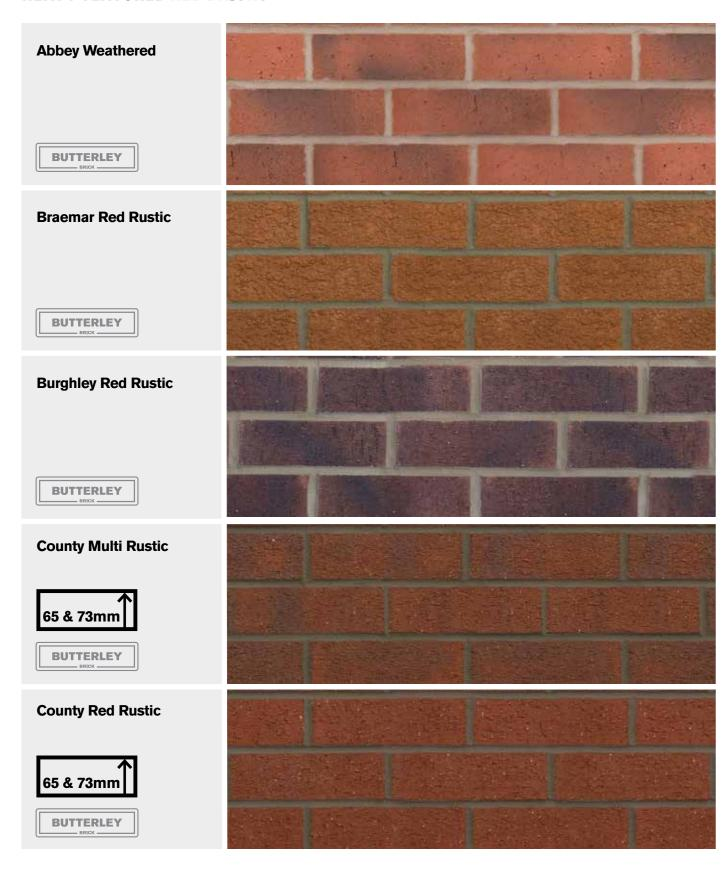
The properties were economically designed with underfloor heating, air source heat pumps, and a high level of insulation to keep running costs down.

Including the latest interior finishes, each home also offers something different, from cinema rooms to beautifully landscaped terraces.

Architects: Guy Phoenix



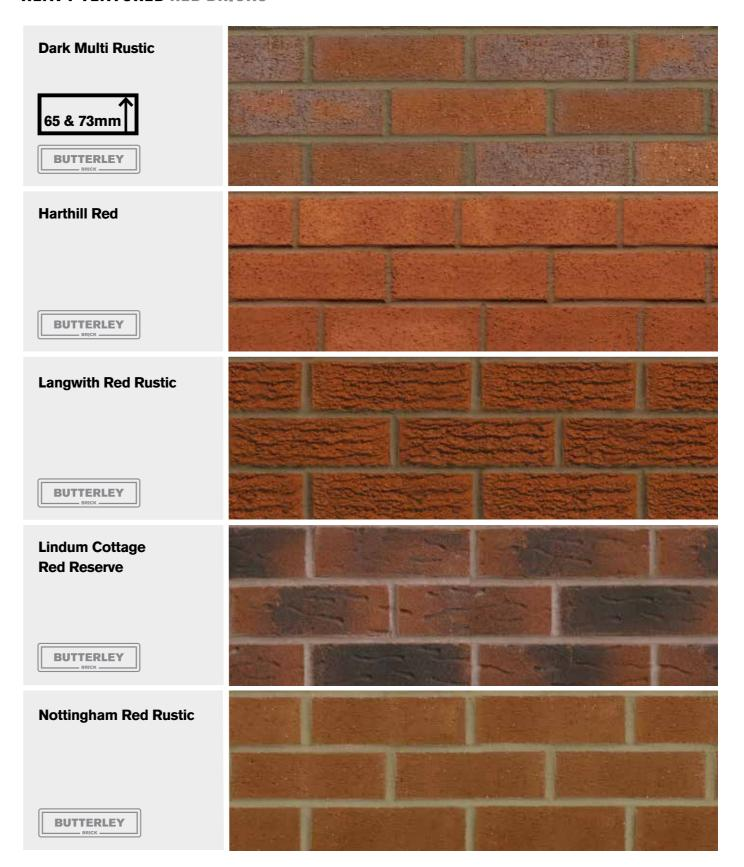
#### **HEAVY TEXTURED RED BRICKS**



ORDER YOUR BRICK SAMPLES 0330 123 1017

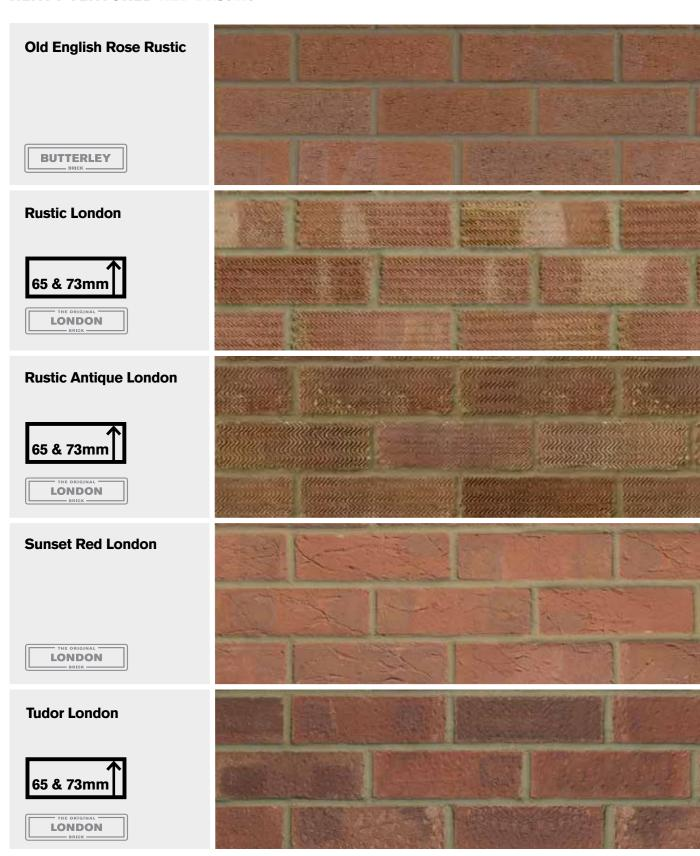
forterra.co.uk

#### **HEAVY TEXTURED RED BRICKS**



ORDER YOUR BRICK SAMPLES 0330 123 1017

#### **HEAVY TEXTURED RED BRICKS**





forterra.co.uk



ORDER YOUR BRICK SAMPLES 0330 123 1017

forterra.co.uk

### CASE STUDY YORK HOUSE

Originally an anonymous, almost forbidding, seven-storey office block constructed in the 1980s, York House on Pentonville Road in Islington has been transformed into a contemporary, light-filled co-working space fit for 21st century use.

The original building frontage was set back from the road, but the addition of a new five-story front extension introduces an attractive double-height entrance with offices above.

Using similar engineering bricks to the main, original, building the new construction allows light to flood in through the structurally self-supporting perforated brick lattice, angled at 45 degrees to gain stiffness. A cross-laminated timber structure sits behind while openable windows allow fresh air to circulate.

# AT ROOF LEVEL, A NEW, CROSS-LAMINATED TIMBER STRUCTURE, CLAD IN A PERFORATED ZIG-ZAG ALUMINIUM SCREEN, ECHOES THE FRONT EXTENSION WHILE SOFTENING THE BUILDING EDGE.

The brick selected for the project was Blue Brindle Smooth - a high quality smooth brick that matches closely the masonry of the original building. The complexity of the lattice work structure required special shapes of brick and perforation to allow visibility through the bricks at the right points. Working closely with the architect, it took the team nine months of developing and testing to get the strength of the product right. Three lengths of brick were produced and used in the construction of the extension: 215s were used in the building of the chevron parapet, 345s were used on the parapet and alongside the entrance, and 440s were used to create the latticework on the main entrance.

Architects: De Metz Forbes Knight









24 Forterra Brick Guide Forterra Brick Guide

#### **STOCK PRESSED RED BRICKS**

# Atherstone Red ECOSTOCK BRICK

#### **Atherstone Red Multi**



**Medway Blend** 

**ECOSTOCK** 



ECOSTOCK BRICK

**Medway Orange** 



**ECOSTOCK** 



### ORDER YOUR BRICK SAMPLES 0330 123 1017

#### forterra.co.uk

#### **STOCK THROWN RED BRICKS**

#### **Arundel Mix**









### OVERSLADE

This prestigious three-storey new build property in the village of Bilton was designed following close liaison with the local planning authority to ensure empathy to other nearby homes.

The selection of Forterra's Autumn Glow facing brick was central to the project's success in addressing the concerns of the local planners while enabling the client to meet their personal aesthetic requirements. The enhanced durability designation allowed the creation of a seamless brick facade.

Architects: John Halton Design Limited Contractors: T. Balfe Constuction Ltd.





forterra.co.uk

#### **STOCK THROWN RED BRICKS**



#### **Autumn Glow Multi**

ECOSTOCK BRICK

**Boxhill Meld** 

ECOSTOCK

**Chelsea Smoked Red** 

ECOSTOCK BRICK







### ORDER YOUR BRICK SAMPLES 0330 123 1017

#### forterra.co.uk

#### **STOCK THROWN RED BRICKS**

#### **Chertsey Antique Blend**







**Hampton Rural Blend** 













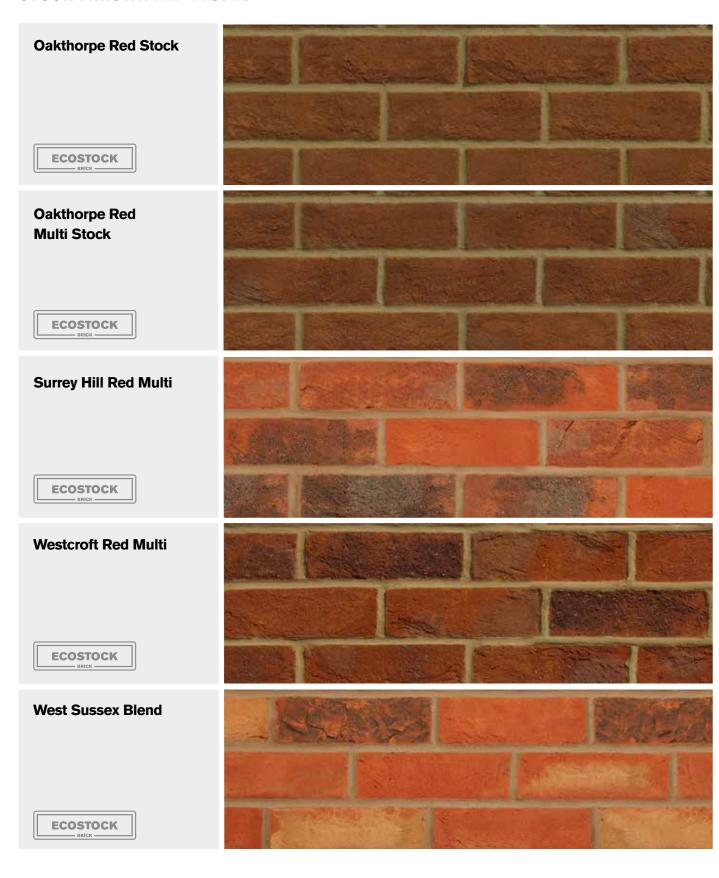


Masons Paddock - a small development of residential homes situated in the Lincolnshire village of Coleby was shortlisted for the Brick Development Association (BDA) 2019 Brick Awards.

Each property possesses a unique external finish with differing combinations of brick and stone. Our Ecostock Hampton Rural Blend bricks were carefully selected to provide an elegant contrast to Clipsham stone, a local Lincolnshire limestone.

Architects: John Halton Design Limited Contractors: T. Balfe Constuction Ltd.

#### **STOCK THROWN RED BRICKS**



ORDER YOUR BRICK SAMPLES 0330 123 1017

#### forterra.co.uk

#### **STOCK THROWN RED BRICKS**



ORDER YOUR BRICK SAMPLES 0330 123 1017

#### **TUMBLED RED BRICKS**


### **Breckland Multi Reserve** BUTTERLEY **Chatsworth Multi** BUTTERLEY **Farmstead Antique** BUTTERLEY **Meadow Red** BUTTERLEY **Southdown Multi**



#### forterra.co.uk

BUTTERLEY

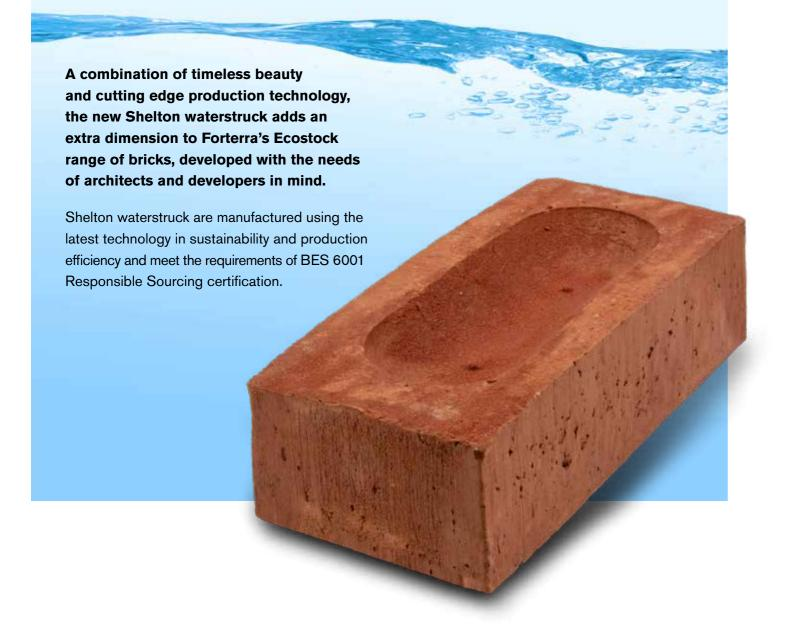
#### **TUMBLED RED BRICKS**



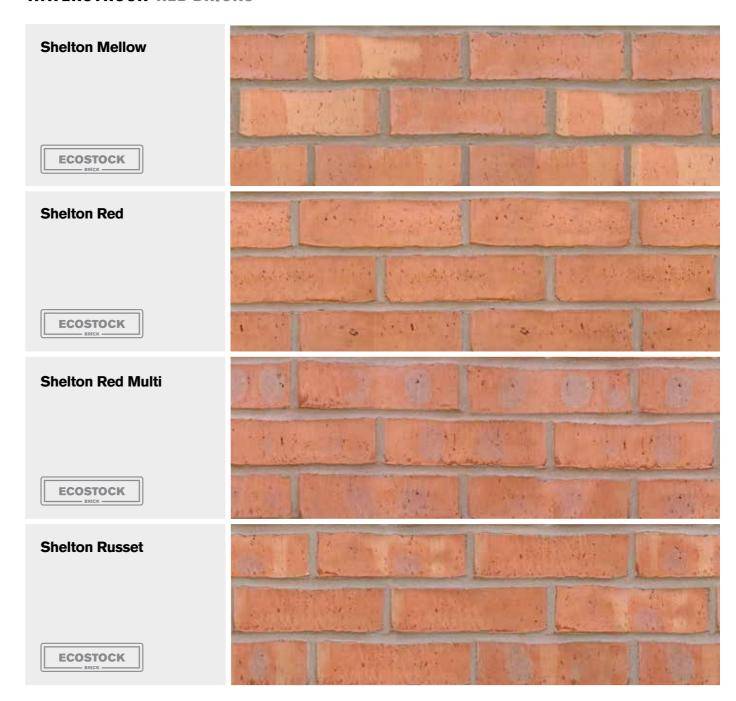


forterra.co.uk

# INTRODUCING OUR WATERSTRUCK BRICK RANGE



#### **WATERSTRUCK RED BRICKS**



#### WHY WATERSTRUCK BRICKS ARE UNIQUE

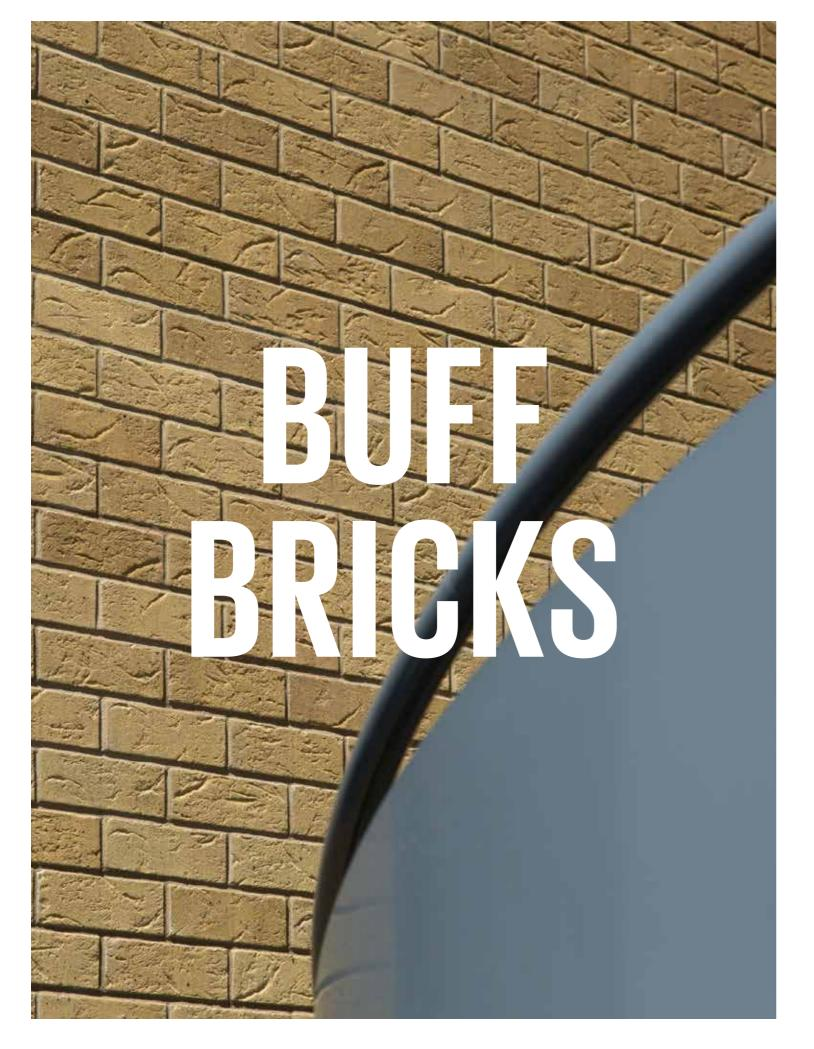
The relatively smooth, sand-free texture of waterstruck bricks is a result of using water rather than sand to release these soft mud bricks from their moulds. The process of water striking the brick creates a lightly textured surface unlike that of any other brick.

Part of the Ecostock range the new Shelton waterstruck brick combines the timeless beauty of traditional waterstruck brick with cutting edge production technology. The Shelton is available in four finishes.




forterra.co.uk

34 Forterra Brick Guide Store Store



#### LIGHT TEXTURED BUFF BRICKS



ORDER YOUR BRICK SAMPLES 0330 123 1017

forterra.co.uk


#### **LIGHT TEXTURED BUFF BRICKS**

### **Ingleborough Buff** BUTTERLEY **Leicestershire Russet Mixture** BUTTERLEY **Milton Buff London** BUTTERLEY **Nene Valley Stone London** BUTTERLEY **Rufford Buff Multi BUTTERLEY**

ORDER YOUR BRICK SAMPLES 0330 123 1017

#### forterra.co.uk

#### **LIGHT TEXTURED BUFF BRICKS**



#### **LIGHT TEXTURED BUFF BRICKS**

#### **Sherwood Buff Mixture**



#### **Village Golden Thatch**



#### **Village Harvest Multi**



#### **Village Oatmeal Buff**

LONDON

#### **LIGHT TEXTURED BUFF BRICKS**







### CASE STUDY PENNYWELL LIVING

This large urban regeneration project in Pennywell, Edinburgh, included 719 new dwellings over four different brownfield areas with existing communities between them, meaning that linkage with the existing communities is essential.

The homes are arranged around a central open space within an area characterised by low density housing.

The predominant material in the overall development is brick - chosen for its durable, long-lasting qualities and ability to introduce consistency and identity. Zinc cladding, white brick and render, with key entrances defined by coloured blocks, also feature.

The design used a simple palette of materials and approach to detailing to bring a consistent and clear identity. The focus is on attractive, simple proportions, both in the form of the buildings and in the development of the elevations.

Two types of brick were proposed: one a red/brown multitone and the other a light brown/red multitone; to be used in conjunction with grey and dark grey roof tiles.

### THE BRICK SELECTED WAS VILLAGE HARVEST MULTI FOR IT WAS CONSISTENT WITH THE DESIGN AND REFERENCED DEVELOPMENTS NEARBY.

The architecture used throughout the development provides quality and variety.

The buildings complement each other and create a distinct character and identity. The feature materials add to the rhythms and patterns in the elevations to create variety in the streetscape and mark key corners and frontages.

The extensive development is a result of an investment of £42 million by the City of Edinburgh Council and includes £7.9 million grant funding from the Scottish Government.

Architects: Barton Willmore

### BRICK



forterra.co.uk

40 Forterra Brick Guide
Forterra Brick Guide

#### **HEAVY TEXTURED BUFF BRICKS**

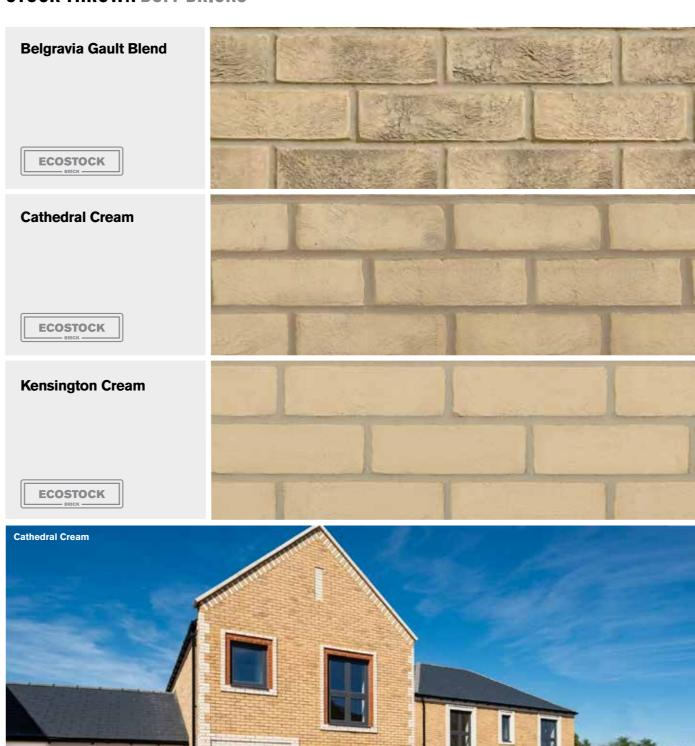




ORDER YOUR BRICK SAMPLES 0330 123 1017

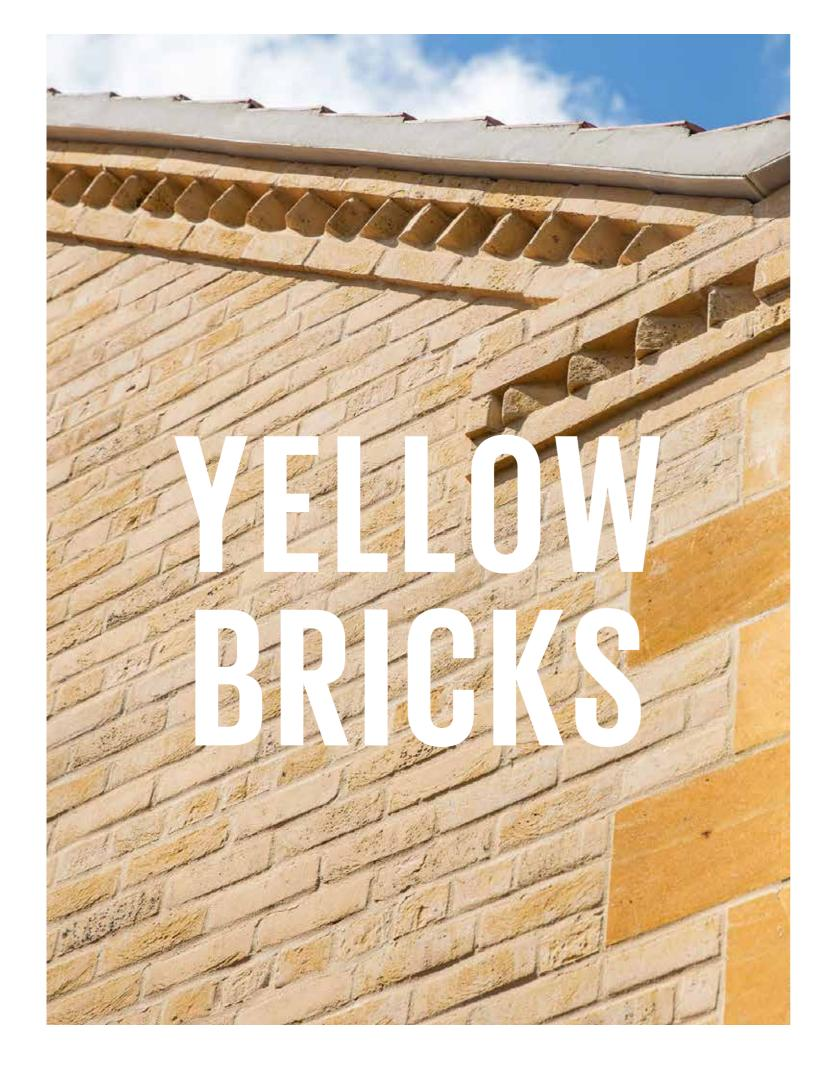
forterra.co.uk

#### **STOCK THROWN BUFF BRICKS**

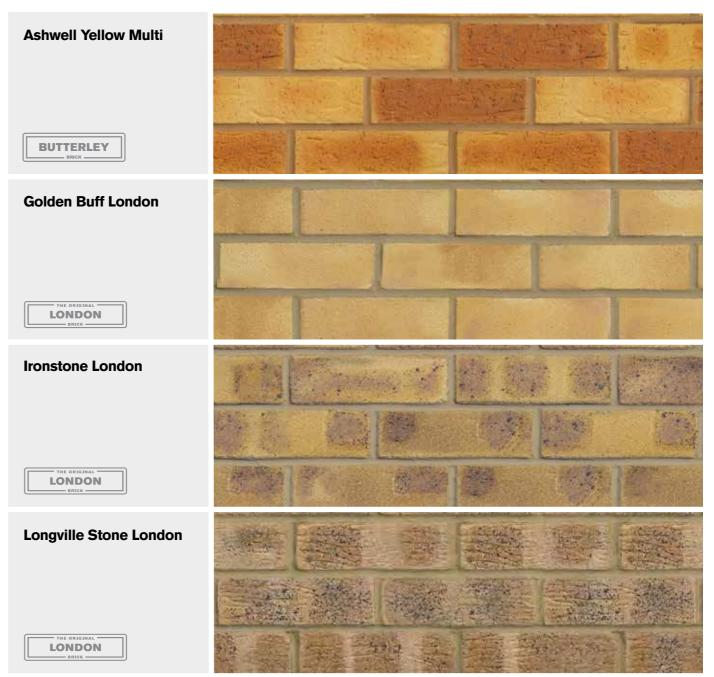




forterra.co.uk



#### **LIGHT TEXTURED YELLOW BRICKS**





forterra.co.uk

#### **HEAVY TEXTURED YELLOW BRICKS**



#### STOCK THROWN YELLOW BRICKS







ORDER YOUR BRICK SAMPLES 0330 123 1017

forterra.co.uk

### CASE STUDY THE ELMS

The village of Ewerby sits within the heart of the Lincolnshire Fens, amidst a heavy farming community highlighted and punctuated by the local architecture.

Historically, Lincolnshire villages produced their own, indigenous facing bricks from brick pits, and most farm buildings and tied cottages within this community are constructed from Ewerby Yellow facing brick.

Together with local Ancaster limestone and handcrafted

Together with local Ancaster limestone and handcrafted clay pantiles, this forms the palette of materials that are considered indicative of the local vernacular architecture. As such, careful consideration needed to be given to the choice of materials used in building The Elms.

Combining existing detailing and colourings gave architects D.B. Lawrence Associates a strong initial concept for their first stage design process. Sourcing bricks and materials that blend with their surroundings can be challenging, but they were successful in achieving this for The Elms.

A yellow stock brick sourced from Forterra was an important part of the concept. The brick was used alongside the use of local Lincolnshire limestone quarried seven miles away at Ancaster. Handmade clay pantiles were sourced to match existing roof tiles.

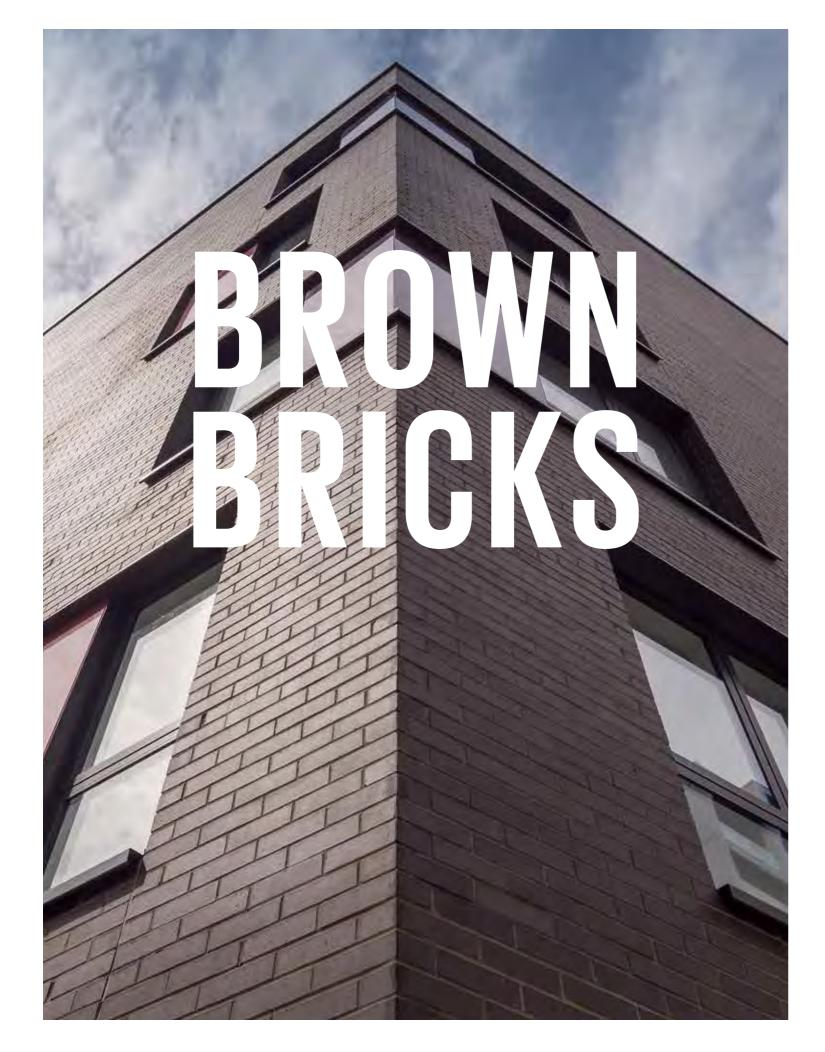
The brickwork was constructed in English Bond to achieve the desired aesthetic and reflect the existing surrounding outbuildings.

Complementary stone quoins, cills and heads together with dog-tooth oversailing courses to the eaves and verges were also used.

# THE BRICK CHOSEN WAS ARDLEIGH YELLOW STOCK BRICK FROM ECOSTOCK. IT IS A HIGH QUALITY FACING BRICK WITH RECYCLED CONTENT. THE RANGE CARRIES BES 6001 RESPONSIBLE SOURCING CERTIFICATION.

The overall intention of the dwelling is to replicate a barn, and careful thought and detailing to the large openings have helped to create the desired effect.





#### **SMOOTH TEXTURED BROWN BRICKS**

**Dark Moroccan Smooth** 



BUTTERLEY




### CASE STUDY BRINKWORTH

Commissioned in north London in 2010, this new-build project within a conservation area needed to be discrete and respectful to fit in with the surrounding environment.

Forterra's Dark Moroccan Smooth Butterley brick was used to adhere to the necessary requirements along with a pitched roof and flush and square bay windows.

The post-modernist build respects the immediate environment with regard to both material and form.

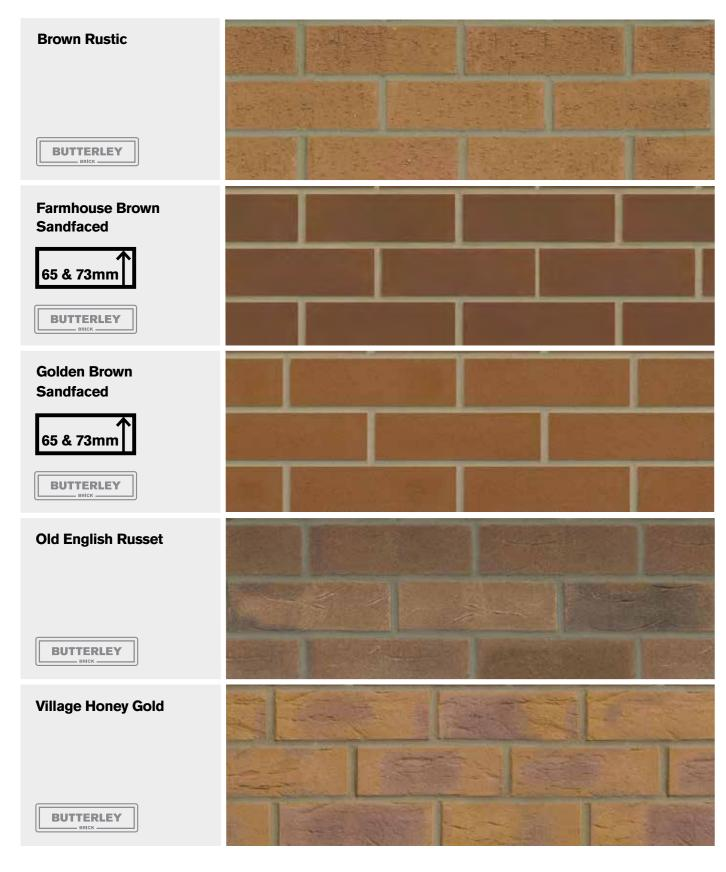
This build was shortlisted for a 2017 BDA Brick Award in the Individual Housing Development category.



ORDER YOUR BRICK SAMPLES 0330 123 1017

forterra.co.uk

#### **LIGHT TEXTURED BROWN BRICKS**



#### **HEAVY TEXTURED BROWN BRICKS**



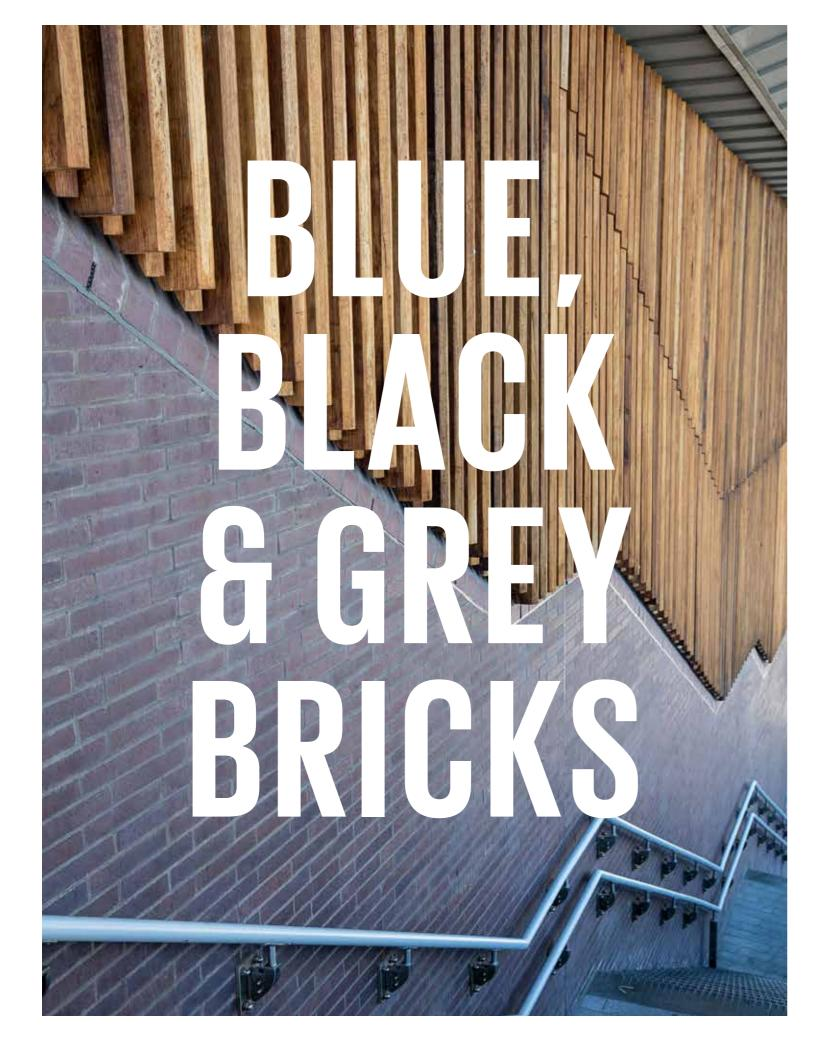
#### **TUMBLED BROWN BRICKS**



ORDER YOUR BRICK SAMPLES 0330 123 1017

forterra.co.uk

ORDER YOUR BRICK SAMPLES 0330 123 1017



#### **SMOOTH TEXTURED BLUE BRICKS**



#### **HEAVY TEXTURED BLUE BRICKS**



#### **SMOOTH TEXTURED BLACK BRICKS**



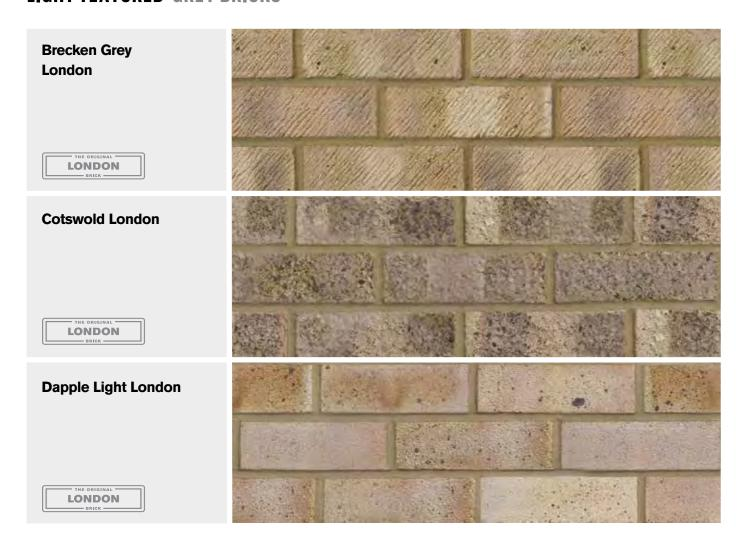
ORDER YOUR BRICK SAMPLES 0330 123 1017

forterra.co.uk

#### **HEAVY TEXTURED BLACK BRICKS**




#### LIGHT TEXTURED GREY BRICKS



### ORDER YOUR BRICK SAMPLES 0330 123 1017

#### forterra.co.uk

#### **HEAVY TEXTURED GREY BRICKS**



#### **TUMBLED GREY BRICKS**



ORDER YOUR BRICK SAMPLES 0330 123 1017

### CASE STUDY THE INTERLOCK

Located in London's Fitzrovia – where Riding House Street opens to Wells Street – sits The Interlock, a new five-storey mixed-use building designed by Bureau de Change architects for developer HGG London, a company established to commission design-driven innovative architecture.

Riding House Street hosts an extraordinary breadth of architectural styles. From John Nash's All Souls church at its most easterly point, the street skips haphazardly from 19th Century terraces to post war commercial buildings; concrete slab structures and 20th Century apartment blocks. The street's piecemeal aesthetic is unified by the use of brickwork which serves as the façade material of choice, at times so abundant that it forms the road surface.

Abandoning the traditional dimensions of London brick, a collection of 44 misshapen and seemingly un-stackable clay blocks were developed.

### WE WORKED ITERATIVELY WITH THE TEAM AT FORTERRA – ADAPTING AND REVIEWING THE BRICKS IN 3D.

The patterns visible across the surface are informed, in part, by the interactions between materials and structure. The bricks appear to lap up against glazing, swell and bow between floors and are inset frame-like to denote the building's perimeter. For passers-by, the bricks appear to morph and twist like cogs. By modelling the facade in 3D, each facet could be individually adjusted to meet structural and fabrication requirements without diluting the integrity of the surface form.

Staffordshire Blue Clay was selected as a contrast to the areas existing brickwork. The marl clay was set into 14 hand-crafted steel moulds and fired in oxidation to create the matt blue finish. After firing, these 14 'parent' bricks were divided to form the 30 'offspring'. Construction of the 5,000 block landscape took place over three months. The fabrication team used 1:1 printed templates that set out the number, typology and location of each brick. When collated on site, these 188 templates appeared like a construction manuscript, with each brick a different note to lay.

Co-founder and Director of Bureau de Change Billy Mavropoulos explained: "We worked iteratively with the team at Forterra – adapting and reviewing the bricks in 3D. We were walking the line of what would be technically possible, but through this process, found a point that was both buildable and produced the richness and movement we were trying to achieve."

Architects: Bureau de Change Architects









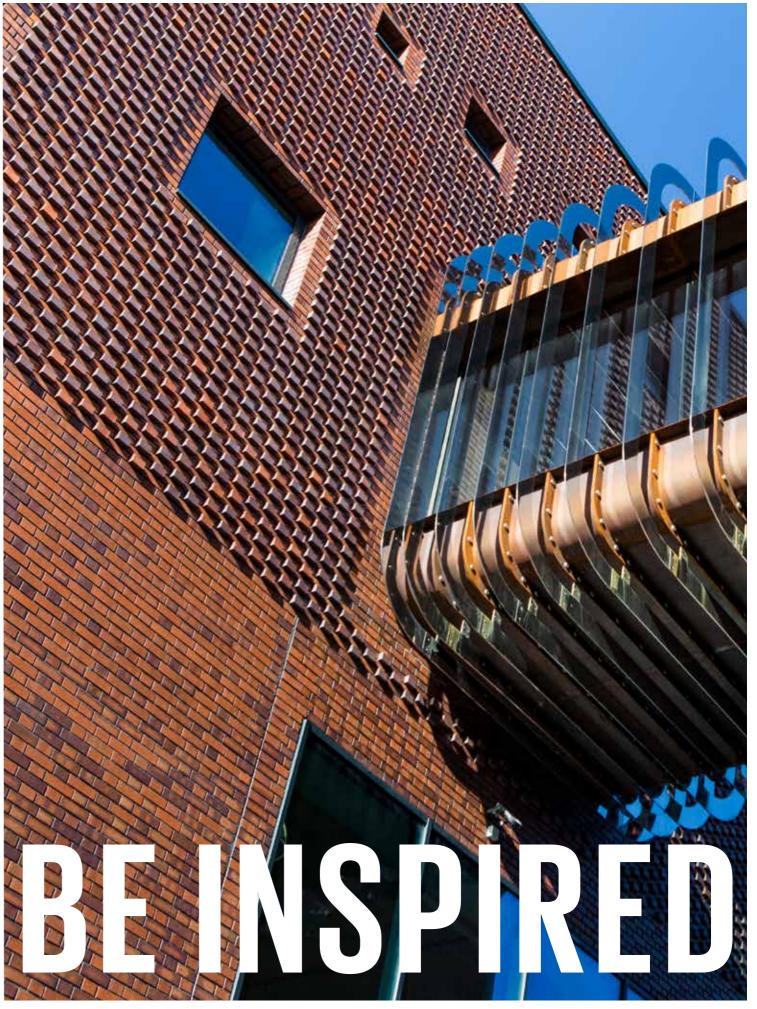


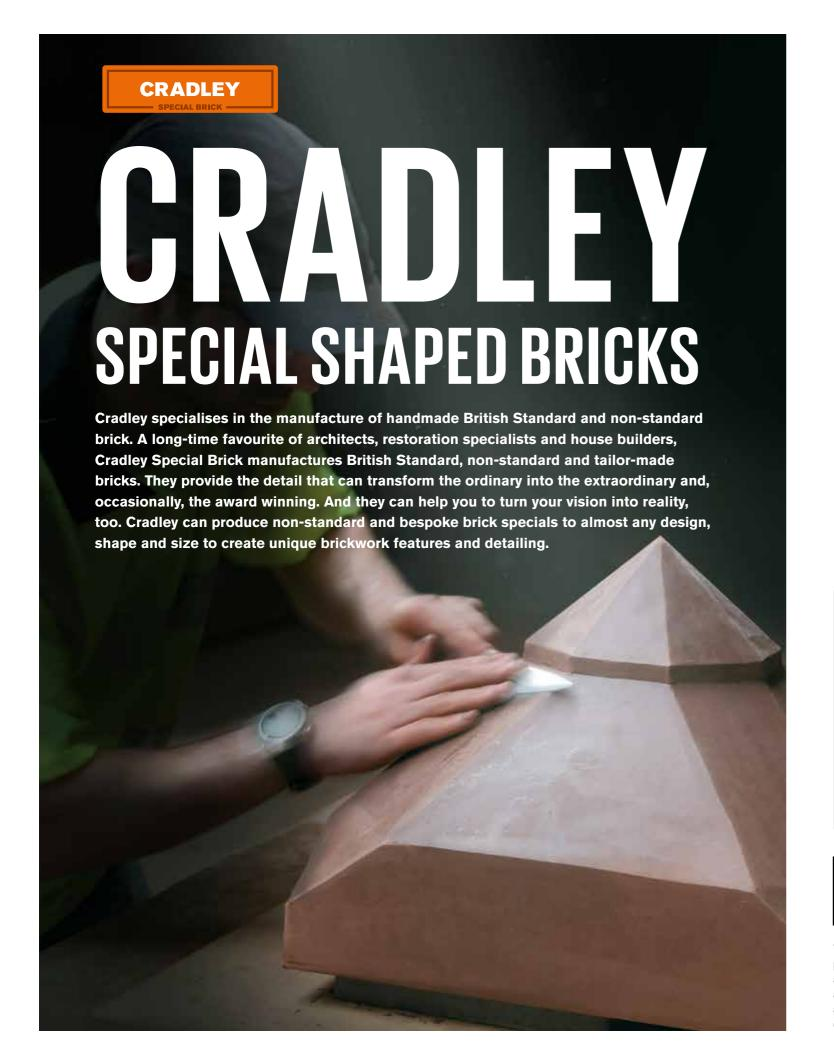


### BRICK INNOVATION


Clay brick might be one of the world's oldest building materials, but its flexibility and versatility combined with a wide palette of colours, textures, shapes and sizes, ensure it is also one of the most modern.

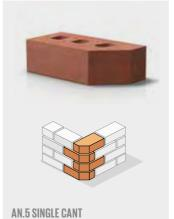
In the hands of architects and developers looking to create a unique aesthetic, brick has proven time and again to be an inimitably innovative product, delivering outstanding contemporary architecture or cleverly enabling new buildings to meld gently with their older neighbours.





#### **BRITISH STANDARD SPECIAL SHAPED BRICKS**











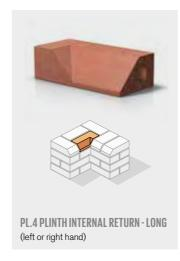


(left or right hand)













### HANDMADE BESPOKE BRICK SPECIALS

The Cradley Special Brick team create products for heritage restoration projects alongside those for renovations, extensions and modern builds, whether it's producing a large run of British Standard bricks or carefully crafting a bespoke special.

Whatever the complexity, scope or scale of your project, the team will work with you to find the best solution for your timescale, budget and, of course, aesthetic requirements – whether you need one or 100,000 special shaped bricks, and whatever the shape or size.

TALK TO OUR SPECIALISTS ON 01384 637184

### CASE STUDY TATE MODERN


The designer of an exhibition at Tate Modern in London wanted to build a series of stools and benches out of bricks, but instead of using ordinary, rectangular bricks they wanted to use something more unusual.

The live, public exhibition, called Endless Book Club, would see reading enthusiasts from notable book clubs sit on the brick benches and stools while discussing their chosen books in the Turbine Hall of the famous art gallery.

#### FORTERRA'S CRADLEY SPECIAL BRICK PROVIDED OVER 500 SPECIAL SHAPED BRICKS TO CREATE MORE THAN 20 SEATS AS PART OF THE EXHIBITION.

Cradley Special Brick has provided millions of non-standard bricks for refurbishments of listed buildings, luxury newbuilds and one-off projects including schools and leisure centres.

Book clubs from the Royal College of Art and the Institute of Psychoanalysis took part in the event, which was produced by Self Publish, Be Happy.







# BRICK GUIDANCE AND TECHNICAL

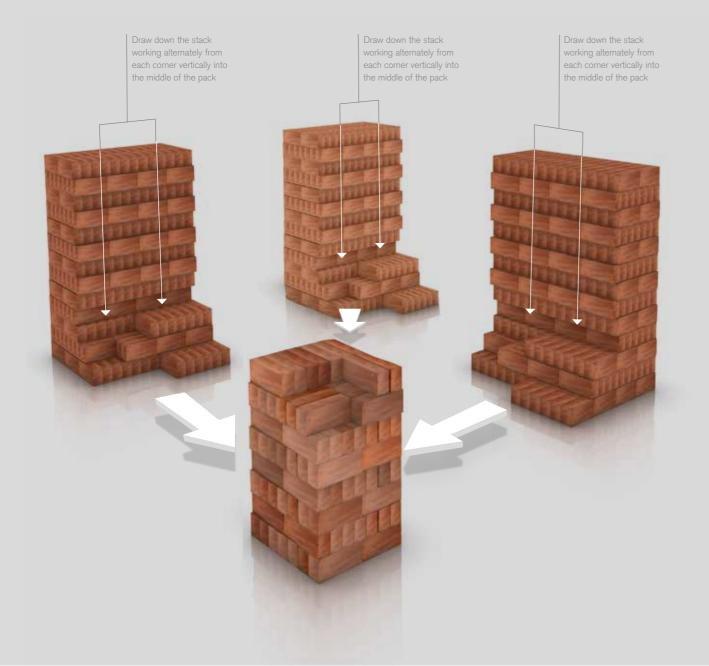
62 Forterra Brick Guide Forterra Brick Guide 63

### PROFESSIONAL TIPS FOR BETTER BRICKWORK

Make life easier with these simple tips which can save you time and money on your build.


#### **BLENDING BRICKS**

Bricks should be loaded-out from a minimum of 3 packs and it is advisable to draw from the packs in vertical rather than horizontal slices. Doing this helps avoid colour patchiness or banding in the brickwork.



#### **BRICK STORAGE**

Bricks should be stored on a level, free-draining surface that is protected from the elements. Waterproof wrapping provides protection from the weather; if this is removed for inspection it needs to be replaced or alternative protection needs to be provided.



#### PROTECTION OF NEWLY BUILT BRICKWORK

When work stops or is interrupted by inclement weather conditions, brickwork should be protected immediately with waterproof sheeting held in place with a suitable fixing. If new brickwork is not protected, lime stains, efflorescence and patchy mortar colour can occur. It should also be noted that the laying of brickwork should be discontinued when the temperature falls below 3°C or when frost is imminent.



64 Forterra Brick Guide Forterra Brick Guide 65

### FROST PROTECTION

#### FREESTANDING WALLS

Freestanding walls can be subjected to severe weather conditions. In order to minimise frost damage careful consideration must be paid to the following aspects of design:

Class B quality bricks should be used from foundation level to 150mm (minimum) above ground level (M12 mortar or 1 :  $\frac{1}{4}$  : 3). his will also act as a rigid DPC

The main body of the wall should be constructed in "F2/S2" quality facing bricks (M6 mortar or  $1:\frac{1}{2}:\frac{4}{2}$ )

All copings must be of "F2/S2" quality and have a water absorption not exceeding 7% (M12 mortar or 1: 1/4: 3)

We recommend that drip channels are introduced on all copings to shed rain clear of the wall face

Drip channels should have sharp edges and be free from mortar or other obstruction

Copings should overhang the wall face by at least 45mm

"F1" quality bricks must not be used in any component of a freestanding wall

Mortar joints are not impervious to moisture. This is resolved by using a high bond continuous damp proof membrane immediately below the copings, projecting at least 13mm beyond the mortar. A flexible DPC should be avoided at all times as this will reduce overall structural stability.



#### **EARTH RETAINING WALLS**

Where brickwork is in direct contact with retained earth, it is exposed to ground water which invariably contains salts.

To minimise the risk of effloresence on the exposed face of the wall, a waterproof barrier between the retained earth and the brickwork should be provided

The waterproof barrier will also aid in the minimisation of frost damage and sulphate attack

All other detailing should be in accordance with that stated for a freestanding wall

Rendering of the wall is not recommended under any circumstances

A cement rich M12 mortar (1: 1/4: 3 cement: lime: sand or equivalent) should be used for cappings and copings on both freestanding and retaining walls.

#### **FROST ATTACK**

In extreme conditions even frost resistant F2 bricks have been known to fail. Where there is a likelihood of long term saturation during cyclic frost conditions, it is advisable to choose a brick of high strength and low water absorption as an added precaution.



IT IS IMPORTANT TO FOLLOW THE ABOVE-MENTIONED GOOD BUILDING PRACTICE DETAILS WHEN CONSTRUCTING WALLS AND OTHER VULNERABLE STRUCTURES.

CARE SHOULD ALWAYS BE TAKEN TO OBSERVE RELEVANT DESIGN DETAILS AND CURRENT CODES OF PRACTICE.

### BRICK DESIGN CONSIDERATIONS

#### A guide to help you get more from your bricks

#### **BRICK BOND PATTERNS**


The purpose of bonding is to make brickwork uniform in structure and composition and to maximise its strength, durability and visual appeal. Here are five of the most popular bonding patterns used in the UK.



STRETCHER BOND




**ENGLISH BOND** 



HEADER BOND



STACK BOND



FLEMISH BOND

#### **MORTAR COLOURS**

Mortar colour can have a significant impact on the look of a building as mortar typically represents around 17% of the total visible brickwork area. When choosing mortar colours it may be advisable to construct sample panels on site.









#### **MORTAR JOINT PROFILES**

The purpose of finishing joints is to improve the rain resistance and visual appeal of the wall by compacting the surface of the mortar and pressing it into contact with the bricks. Below are five mortar joint profiles commonly used in the UK.



#### RECESSED\*

The mortar is raked out to leave the edge of the brickwork exposed, picking out individual bricks and creating a shadow effect.



#### WEATHERED STRUCK

The inset edge of the joint should be around 2mm and the forward edge should finish on the edge of the brick.

\* Recessed joints should not be used in areas exposed to high levels of wind driven rain.

Recessed joints should not be raked out to more than 5mm. Recessed joints should never be used on "F1" quality bricks.



#### WEATHERED STRUCK AND CUT

The inset edge of the joint should be around 2mm and the forward edge should project around 2mm



#### BUCKET HANDLE

The mortar is 'tooled' to leave a concave, rounded joint.



FLUSI

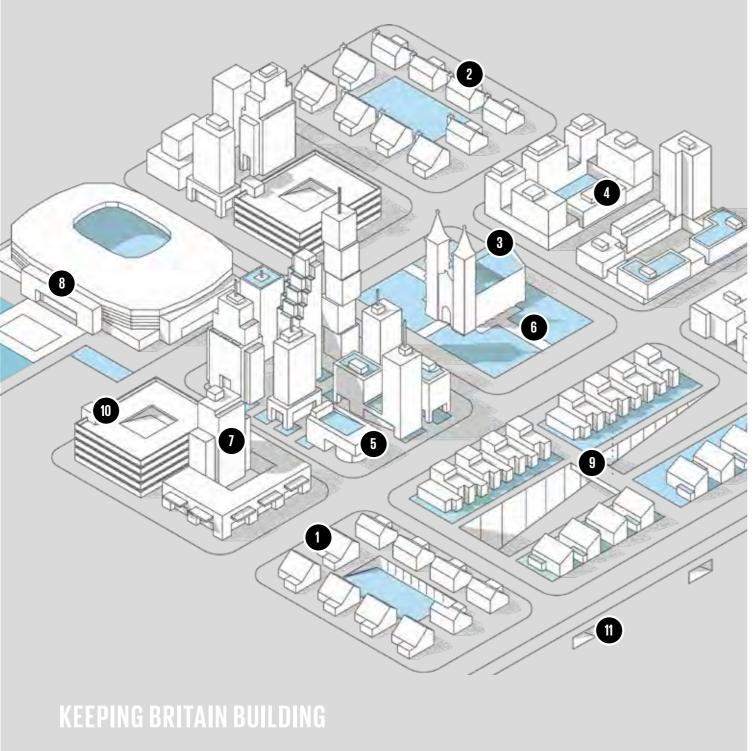
The edge is finished flush with the brickwork surface.

### TALK TO OUR TECHNICAL TEAM 0330 123 1018


forterra.co.uk


### THE COMPLETE **FORTERRA RANGE**

Our extensive product range covers all your construction requirements, from initial ground work through to finished build.























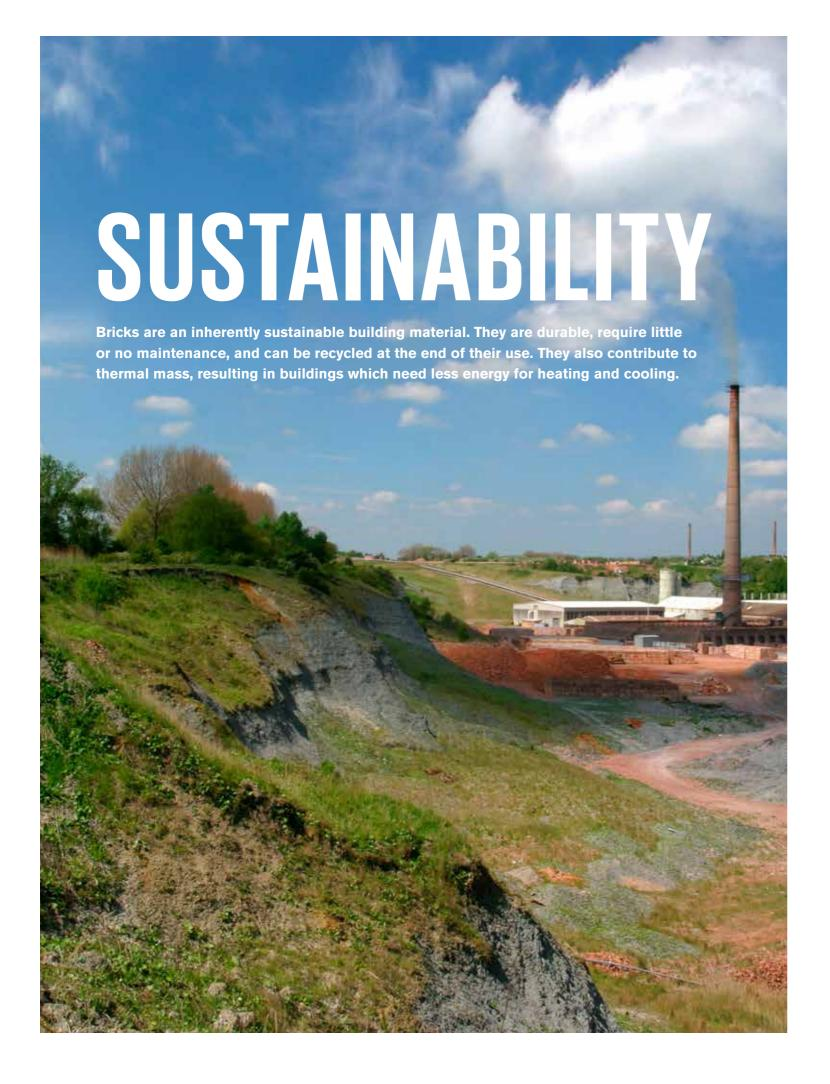








talk to our specialists on  $0330\,123\,1017$ 



### FORTERRA: THE SUSTAINABLE CHOICE

At Forterra our purpose is to keep Britain building. Our products help to create homes, communities and infrastructure which will last for generations. The continued achievement of this goal will only be possible through attaining the highest standards of stewardship of our natural resources, care for our planet, and the support of our employees and society.

Forterra was the first brick manufacturer to achieve BES 6001 Responsible Sourcing of Materials (RSM) certification for all products from its UK brick production sites. This means that any brick you choose from Forterra is BES 6001 certified.

We also offer the Ecostock brick range. This range is manufactured at our flagship factory in Measham, and combines locally sourced raw materials with low energy and low waste processes, to make stock bricks with the lowest embodied CO<sub>2</sub>.

#### IT IS NOW OVER TEN YEARS SINCE THE BRICK FACILITY IN LEICESTERSHIRE WAS COMMISSIONED AND NOW, MEASHAM PRODUCES MORE THAN 100M BRICKS A YEAR.

The humble clay brick has stood the test of time due to its versatility, reliability and robustness as a cladding material built to last. But we also recognise our markets are evolving and seeking increased offsite solutions via modern methods of construction, focused on low wastage and efficient speed of build. We continue to develop new offsite walling solutions, which include our SureBrick façade system, integrated brick faced concrete panels, and Quickwall, providing alternative solutions to traditional construction.

#### **Brick sustainability**

- Little or no maintenance required in use
- Contributes to thermal mass
- Provides heat and noise insulation
- Excellent fire resistance
- Allows the flexibility for buildings to be altered for re-use
- Recyclable
- A natural and traditional building material with pleasing aesthetic qualities
- A+ rating in the BRE Green Guide Forterra brick sustainability
- All bricks are certified as 'very good' under BES 6001 - Responsible

#### Sourcing of materials

- All bricks are manufactured in accordance with ISO 14001 - Environmental Management System
- A significant number of Forterra bricks include recycled content
- Locally sourced raw materials
- Strict waste minimisation schemes

TO FIND OUT MORE ABOUT HOW FORTERRA EMBEDS SUSTAINABILITY THROUGHOUT ITS BUSINESS IN THE UK VISIT OUR WEBSITE.

forterra.co.uk

Bich name	Page sizethin	Colodi Mertherthe foodod Confestivation	Oregistral trade to the feet of the desire of the state o	grid <sup>k</sup> nari <sup>®</sup> Qag <sup>®</sup> gise <sup>(hirin</sup>	Color Meruketure festor Contiguetor Dresemble Dresemble Dresemble But the Control Description of
Abbey Blend Abbey Red Multi Abbey Red Multi Abbey Red Multi Abbey Weathered Arden Special Reserve Ardleigh Yellow Stock Arundel Mix Ashwell Yellow Multi Atherstone Red Atherstone Red Multi Autumn Glow Autumn Glow Multi Belgravia Gault Blend Blue Rustic Blue Rustic Blue Smooth Blue Smooth Blue Smooth 73mm Boxiill Meld Braemar Buff Rustic Brecken Grey (London Brick) Breckland Multi Reserve Brindle (London Brick) Brown Rustic Burybley Red Rustic Burybley Red Rustic Burybley Red Rustic Carbon Black Smooth Carbon Black Smooth Carbon Black Smooth Carbon Black Rustic Chatsworth Multi Chelsea Smoked Red Chertsey Antique Blend Cheshire Red Multi Chidwell Samooth County Multi Dragfaced County Multi Dragfaced County Multi Brastic County Multi Brastic County Multi Smooth County Red Dragfaced County Red Dragfaced County Red Dragfaced County Red Smooth County Re	P29 215 x 102.5 x 65 P10 215 x 102.5 x 65 P10 215 x 102.5 x 65 P54 215 x 102.5 x 65 P11 215 x 102.5 x 65 P20 215 x 102.5 x 65 P7 215 x 102.5 x 73 P1 215 x 102.5 x 65 P7 215 x 102.5 x 65 P1 215 x 102.5 x 65 P1 215 x 102.5 x 65 P20 215 x 102.5 x 65 P3 215 x 102.5 x 65 P4 215 x 102.5 x 65 P5 215 x 102.5 x 65 P6 215 x 102.5 x 65 P7 215 x 102.5 x 65 P1 215 x 102.5 x 65 P2 215 x 102.5 x 73 P2 215 x 102.5 x 65 P2 215 x 102.5 x 65 P3 215 x 102.5 x 65 P1 215 x 102.5 x 65	Red	T2	Harthill Red Heather (London Brick) Heather (London Brick) Heather (London Brick) Heather (London Brick) Hereward Light (London Brick) Hereward Light (London Brick) Horeward Light (London Brick) Honey Buff (London Brick) Horeward Light (London Brick) Laggan Mixture High 21 215 x 102.5 x 65 Laggan Mixture Lindum Cottage Red Reserve Lindum Cottage Red Lindum Red	Read   W
Key to index  Manufacture: W = Wirecut	P = Pressed	TH = Thrown		Key to index  Manufacture: W = Wirecut P = Pressed	TH = Thrown WS = Waterstruck

Brick	680g	Size	C9/00	Mario	Lexu.	<8ct€	Count	Dime.	Dime	DH	Ongr	Actina	Nate	Court	68CK
Harthill Red	P21	215 x 102.5 x 65	Red	W	PT	Acc	Vertically Perforated 18-28% Voids	T2	R1	2.5			7	75	504
Heather (London Brick) Heather (London Brick) 73mm	P12 P12	215 x 102.5 x 65 215 x 102.5 x 73	Red Red	P P	SF SF	King King	Frogged 15-20% Voids Frogged 13-18% Voids	T2 T1	R1 R1	1.95 2.3			23 23	25 25	390 360
Heather Multi	P12	215 x 102.5 x 65	Red	W	SF	How	Vertically Perforated 24-29% Voids	T2	R1	2.4			7	75	452
Hereward Light (London Brick)	P37	216 x 102.5 x 65	Buff	Р	SF	King	Frogged 15-20% Voids	T2	R1	1.95	F1 :	S2	23	25	390
Honey Buff (London Brick)	P37	215 x 102.5 x 65	Buff	Р	IT	King	Frogged 15-20% Voids	T2	R1	1.95			23	25	390
Ironstone (London Brick)	P45 P38	215 x 102.5 x 65 215 x 102.5 x 65	Yellow Buff	P W	IT DF	King Clau	Frogged 15-20% Voids	T2 T2	R1 R1	1.95 2.35			23 10	25 40	390 520
Ingleborough Buff Multi Kensington Cream	P43	215 x 102.5 x 65	Buff	TH	C	Mea	Vertically Perforated 18-28% Voids Frogged 2-12% Voids	T2	R1	2.36			13	30	495
Kimbolton Red Multi	P12	215 x 102.5 x 65	Red	W	IT	Kirt	Vertically Perforated 13-25% Voids	T2	R1	2.05			15	30	495
Kirton Arden Red	P12	215 x 102.5 x 65	Red	W	IT	Kirt	Vertically Perforated 13-25% Voids	T2	R1	2.05			15	30	495
Laggan Mixture	P13 P21	215 x 102.5 x 65	Red	W	DF PT	Clau	Vertically Perforated 18-28% Voids	T2 T2	R1 R1	2.35 2.5			10 7	40 75	520 468
Langwith Red Rustic Lindum Cottage Red Multi	P13	215 x 102.5 x 65 215 x 102.5 x 65	Red Red	W	SS	Acc Kirt	Vertically Perforated 18-28% Voids Vertically Perforated 13-25% Voids	T2	R1	2.05			14	35	495
Lindum Cottage Red Reserve	P21	216 x 102.5 x 65	Red	W	IT	How	Vertically Perforated 13-25% Voids	T2	R1	2.05			15	30	495
Longville Stone (London Brick)	P45	215 x 102.5 x 65	Yellow	Ρ	IT	King	Frogged 15-20% Voids	T2	R1	1.95	F1 :		23	25	390
Mandarin Mixture	P13	215 x 102.5 x 65	Red	W	DF	How	Vertically Perforated 24-29% Voids	T2	R1	2.4			7	75	452
Meadow Red Medway Blend	P32 P26	215 x 102.5 x 65 215 x 102.5 x 65	Red Red	W TH	PT C	Acc Mea	Vertically Perforated 18-28% Voids Frogged 5-18% Voids	T2 T2	R1 R1	2.5 2.2			7 13	75 25	504 495
Medway Orange	P26	215 x 102.5 x 65	Red	TH	C	Mea	Frogged 5-18% Voids	T2	R1	2.2			13	25	495
Milton Buff (London Brick)	P38	215 x 102.5 x 65	Buff	Ρ	IT	King	Frogged 15-20% Voids	T2	R1	1.95			23	25	390
Mixed Brown Brindle Rustic	P51	215 x 102.5 x 65	Brown	W	RU	Wiln	Vertically Perforated 20-25% Voids	T2	R1	2.5			7	75	504
Mixed Brown Brindle Rustic 73mm Moray Red Mixture	P51 P13	215 x 102.5 x 73 215 x 102.5 x 65	Brown Red	W	RU RU	Wiln Clau	Vertically Perforated 20-25% Voids Vertically Perforated 18-28% Voids	T2 T2	R1 R1	2.8 2.35			7 10	75 40	384 520
Nene Valley Stone (London Brick)	P38	215 x 102.5 x 65	Buff	P	IT	King	Frogged 15-20% Voids	T2	R1	1.95			23	25	390
Nottingham Red Rustic	P21	215 x 102.5 x 65	Red	W	RU	Kirt	Vertically Perforated 11-21% Voids	T2	R1	2.15			17	25	495
Oakthorpe Red Multi Stock	P30	215 x 102.5 x 65	Red	TH	С	Mea	Frogged 5-18% Voids	T2	R1	2.2			13	25	495
Oakthorpe Red Stock	P30	215 x 102.5 x 65	Red	TH	С	Mea	Frogged 5-18% Voids	T2	R1	2.2			13	25	495
Ochre Brown Leicestershire Russet Mixture	P51 P38	215 x 102.5 x 65 215 x 102.5 x 65	Brown Buff	W	IT	Acc Des	Vertically Perforated 18-28% Voids Vertically Perforated 18-25% Voids	T2 T2	R1 R1	2.5 1.9			7 20	75 30	504 500
Old English Brindle Red	P13	215 x 102.5 x 65	Red	W	iT	Des	Vertically Perforated 18-25% Voids	T2	R1	2			14	40	500
Old English Buff Multi	P42	215 x 102.5 x 65	Buff	W	RU	Des	Vertically Perforated 18-25% Voids	T2	R1	1.9			20	30	500
Old English Mixture Rustic	P46	215 x 102.5 x 65	Yellow	W	RU	Kirt	Vertically Perforated 11-16% Voids	T2	R1	2.15			19	20	495
Old English Rose Rustic Old English Russet	P22 P50	215 x 102.5 x 65 215 x 102.5 x 65	Red Brown	W	RU IT	Kirt Des	Vertically Perforated 11-21% Voids Vertically Perforated 18-23% Voids	T2 T2	R1 R1	2.15 1.9			17 20	25 30	495 500
Old Trafford Red	P15	215 x 102.5 x 65	Red	W	DF	Clau	Vertically Perforated 18-28% Voids	T2	R1	2.35			10	40	520
Queens Blend	P15	215 x 102.5 x 65	Red	W	DF	How	Vertically Perforated 24-29% Voids	T2	R1	2.4			7	75	452
Rannoch Multi Red	P15	215 x 102.5 x 65	Red	W	DF	Clau	Vertically Perforated 18-28% Voids	T2	R1	2.35			10	40	520
Regency (London Brick) Rossendale Smooth Red	P15 P7	215 x 102.5 x 65	Red	P W	SF SM	King	Frogged 15-20% Voids	T2 T2	R1 R1	1.95 2.5			23 7	25 75	390 504
Rossendale Smooth Red 75mm	P7	215 x 102.5 x 65 215 x 102.5 x 75	Red Red	W	SM	Acc Acc	Vertically Perforated 18-28% Voids Vertically Perforated 18-28% Voids	T2	R1	2.5			7	75 75	424
Rufford Buff Multi	P38	215 x 102.5 x 65	Buff	W	SS	Kirt	Vertically Perforated 13-25% Voids	T2	R1	2.05			15	30	495
Rufford Red Multi	P15	215 x 102.5 x 65	Red	W	DF	Kirt	Vertically Perforated 13-25% Voids	T2	R1	2.05			15	30	495
Rustic (London Brick)	P22	215 x 102.5 x 65	Red	Р	RU	King	Frogged 15-20% Voids	T2	R1	1.95			23	25	390
Rustic (London Brick) 73mm Rustic Antique (London Brick)	P22 P22	215 x 102.5 x 73 215 x 102.5 x 65	Red Red	P P	RU RU	King King	Frogged 13-18% Voids Frogged 15-20% Voids	T1 T2	R1 R1	2.3 1.95			23 23	25 25	360 390
Rustic Antique (London Brick) 73mm		215 x 102.5 x 73	Red	Р	RU	King	Frogged 13-18% Voids	T1	R1	2.3			23	25	360
Sandfaced (London Brick)	P16	215 x 102.5 x 65	Red	Р	IT	King	Frogged 15-20% Voids	T2	R1	1.95			23	25	390
Saxon Gold (London Brick)	P46	215 x 102.5 x 65	Yellow	P	IT	King	Frogged 15-20% Voids	T2	R1	1.95			23	25	390
Shelton Mellow Shelton Red	P35 P35	215 x 102.5 x 65 215 x 102.5 x 65	Red Red	WS WS	SM SM	Mea Mea	Frogged 5-18% Voids Frogged 5-18% Voids	T1 T1	R1 R1	2.20 2.20			13 13	25 25	495 495
Shelton Red Multi	P35	215 x 102.5 x 65	Red	WS	SM	Mea	Frogged 5-18% Voids	T1	R1	2.20			13	25	495
Shelton Russet	P35	215 x 102.5 x 65	Red	WS	SM	Mea	Frogged 5-18% Voids	T1	R1	2.20	F2	S2	13	25	495
Sherwood Buff Mixture	P40	215 x 102.5 x 65	Buff	W	IT	Kirt	Vertically Perforated 13-25% Voids	T2	R1	2.05			15	30	495
Sherwood Red Mixture	P28 P32	215 x 102.5 x 65	Red Red	W	IT RB	Kirt How	Vertically Perforated 13-25% Voids	T2 T2	R1 R1	2.05 2.4		S2 S2	15 7	30 75	495 452
Southdown Multi St Annes Red Smooth 75mm	P7	215 x 102.5 x 65 215 x 102.5 x 75	Red	W	SM	Acc	Vertically Perforated 24-29% Voids Vertically Perforated 18-23% Voids	T2	R1	3			7	75 75	424
Sunset Red (London Brick)	P22	215 x 102.5 x 65	Red	Р	IT	King	Frogged 15-20% Voids	T2	R1	1.95			23	25	390
Surrey Hill Red Multi	P30	215 x 102.5 x 65	Red	TH	С	Mea	Frogged 5-18% Voids	T2	R1	2.2			13	25	495
Tame Valley Red Mixture	P16	215 x 102.5 x 65	Red	W	DF	Wiln	Vertically Perforated 23-28% Voids	T2	R1	2.5			7 7	75 75	504
Tame Valley Red Mixture 73mm Teviot Red	P16 P16	215 x 102.5 x 73 215 x 102.5 x 65	Red Red	W	IT DF	Wiln Clau	Vertically Perforated 23-28% Voids Vertically Perforated 18-28% Voids	T2 T2	R1 R1	2.8 2.35			10	75 40	464 520
Tudor (London Brick)	P22	215 x 102.5 x 65	Red	P	IT	King	Frogged 15-20% Voids	T2	R1	1.95			23	25	390
Tudor (London Brick) 73mm	P22	215 x 102.5 x 73	Red	Р	IT	King	Frogged 13-18% Voids	T2	R1	2.3			23	25	360
Tweed Red Blend	P16	215 x 102.5 x 65	Red	W	DF	Clau	Vertically Perforated 18-28% Voids	T2	R1	2.35			10	40	520
Victorian Mixture Village Golden Thatch	P17 P40	215 x 102.5 x 65 215 x 102.5 x 65	Red Buff	W	DF IT	Clau Des	Vertically Perforated 18-28% Voids Vertically Perforated 18-25% Voids	T2 T2	R1 R1	2.35 1.9			10 20	40 30	520 500
Village Harvest Multi	P40	215 x 102.5 x 65	Buff	W	IT	Des	Vertically Perforated 18-25% Voids	T2	R1	1.9			20	30	500
Village Honey Gold	P50	215 x 102.5 x 65	Brown	W	IT	Kirt	Vertically Perforated 13-25% Voids	T2	R1	2.05	F2	S2	17	30	495
Village Oatmeal Buff Multi	P40	215 x 102.5 x 65	Buff	W	IT	Kirt	Vertically Perforated 13-25% Voids	T2	R1	2.05			15	30	495
Village Russet Red Mixture	P17	216 x 102.5 x 65	Red	W	IT IT	Kirt	Vertically Perforated 13-25% Voids	T2	R1	2.05			15 15	30	495
Village Sunglow Wentworth Mixture	P18 P18	215 x 102.5 x 65 215 x 102.5 x 65	Red Red	W	IT DF	Kirt Clau	Vertically Perforated 13-25% Voids Vertically Perforated 18-28% Voids	T2 T2	R1 R1	2.05 2.25			15 10	30 40	495 520
Westcroft Red Multi	P30	215 x 102.5 x 65	Red	TH	C	Mea	Frogged 5-18% Voids	T2	R1	2.23			13	25	495
West Sussex Blend	P30	215 x 102.5 x 65	Red	TH	C	Mea	Frogged 5-18% Voids	T2	R1	2.2		S2	13	25	495
Windsor (London Brick)	P18	215 x 102.5 x 65	Red	P	IT	King	Frogged 15-20% Voids	T2	R1	1.95			23	25	390
Woodside Mixture Woodstock Blend Reserve	P33 P33	215 x 102.5 x 65 215 x 102.5 x 65	Red	W	PT T	Acc How	Vertically Perforated 18-28% Voids	T2 T2	R1 R1	2.5 2.4			7 7	75 75	504 452
Worcestershire Red Multi	P18	215 x 102.5 x 65	Red Red	W	IT	Des	Vertically Perforated 24-29% Voids Vertically Perforated 18-25% Voids	T2	R1	2.4			14	40	500
Yorkshire Red Blend	P18	215 x 102.5 x 65	Red	W	SF	How	Vertically Perforated 24-29% Voids	T2	R1	2.3			8	60	452

SM = SmoothRB = Rolled Back DF = Dragfaced IT = Indented Texture PT = Printed Texture SS = Smooth Sanded SF = Sandfaced RU = Rusticated T = Tumbled

How = Howley Park Des = Desford Kirt = Kirton Mea = Measham Wiln = Wilnecote King = Kings Dyke Clau = Claughton Acc = Accrington

T1 (+/- 6mm) the mean of 10 bricks falls between 209mm up to 221mm. T2 (+/- 4mm) the mean of 10 bricks falls between 211 mm up to 219 mm.

 $\ensuremath{\mathsf{R1}}$  - the difference between the smallest and the largest in the batch of 10 is no more than 9mm.

F1 - suitable for moderate exposure.

S2 - low active soluble salt content.

Manufacture: W = Wirecut P = Pressed TH = Thrown WS = Waterstruck C = Creased SM = Smooth RB = Rolled Back DF = Dragfaced IT = Indented Texture

PT = Printed Texture SS = Smooth Sanded SF = Sandfaced RU = Rusticated How = Howley Park Des = Desford Kirt = Kirton Mea = Measham Wiln = Wilnecote King = Kings Dyke Clau = Claughton Acc = Accrington Factory:

T1 (+/- 6mm) the mean of 10 bricks falls between 209mm up to 221mm.

T2 (+/- 4mm) the mean of 10 bricks falls between 211mm up to 219mm.

F1 - suitable for moderate exposure.

T = Tumbled

F2 - suitable for severe exposure.

 $\ensuremath{\mathsf{R1}}$  - the difference between the smallest and the largest in the batch of 10 is no more than 9mm.

S2 - low active soluble salt content.

74 Forterra Brick Guide Forterra Brick Guide 75

#### FORTERRA'S BESPOKE **BLEND SERVICE**

Forterra's blended brick service allows you to create your own bespoke combination of brick colours and textures from our Butterley, Ecostock and London Brick ranges.

Blending brick colours and textures is an effective method of achieving a bespoke aesthetic that satisfies architects and planners. Bricks can be blended to produce an even distribution of colour or texture across the whole facing brick façade, or to create intricate brick patterns typical of the Victorian era.













